



CENTRAL BOARD OF SECONDARY EDUCATION (An Autonomous Organisation under the Ministry of Education, Govt. of India)



NO. CBSE/AFF./2022

Dated: 14.10.2022 Circular No. 13/2022

<u>Circular</u>

To,

All Heads & Managers of the Schools

Subject: Submission of applications under categories for the session 2023-24 in SARAS

The Board had issued Circular No. 01/2022 dated 14.02.2022, Circular No. 04/2022 dated 19.05.2022 and circular 09/2022 dated 02.09.2022 regarding submission of applications for Affiliation under various categories in SARAS portal. In this connection, the Board after due consideration has decided to open the window of online applications for affiliation under various categories of affiliation as per the timeline appended below:

Categories of application	Timeline for application
Approval for Middle School Syllabus	18 th October 2022 to 31 st December 2022
Fresh Affiliation Up to Secondary Level	
Fresh Affiliation up to Senior Secondary Level	
Switch Over upto Secondary Level from other boards	
Switch Over upto Senior Secondary Level from other boards	
Up-gradation to Secondary Level	
Up-gradation to Senior Secondary Level	
Permission of site shifting	
Restoration of affiliation	
Permission of two Shifts	
Extension of Affiliation – (with additional fees)	In continuation to earlier issued circular no.
Section increase	09/2022 dated 02-09-2022, the
Introduction of Additional Subject (Science for Sr Sec level)	timeline as prescribed in the said circular
Permission of name change of school / Society / trust	has been extended from 30 th November
Transfer of school from one society / trust to another	2022 to 31 st December, 2022

The following categories of application for affiliation and its modalities are as under:

Group – A Categories – Through Physical Inspection
Approval for Middle School Syllabus
Fresh Affiliation Up to Secondary Level
Fresh Affiliation up to Senior Secondary Level
Switch Over upto Secondary Level from other boards
Switch Over upto Senior Secondary Level from other boards
Up-gradation to Senior Secondary Level
Permission of site shifting
Restoration of affiliation
Permission of two Shifts





Group – B Categories – Through Virtual Inspection

Up-gradation to Secondary Level - Inspection of 3% of total applications received

Introduction of additional subjects in science stream i.e. Physics, Chemistry & Biology for Senior Secondary classes (in case, the school is already affiliated upto Senior Secondary Level without science subjects). – 100% applications

3% applications of Extension of Affiliation

5% applications of section increase

Group – C Categories – Through Automated Mode

Introduction of Additional Subject (schools seeking approval for non-science subject should update the data in OASIS Portal and offer the subject as per norms of the Board.)

Permission of Name change of school/society

Transfer of school from one society to another

The schools applying under various categories of affiliation must ensure that they fulfil the following conditions as per the requirements as prescribed in the CBSE Affiliation Bye Laws before applying for Affiliation.

A. Essential Documents

The school is required to submit the following essential documents at the time of filling online application in PART-A and to be placed before the inspection committee in original for verification at the time of inspection of the school:

- 1. No Objection Certificate from the concerned State/UT Govt.
- 2. Recognition Certificate from Competent Govt. Educational Authority.
- 3. Land Certificate issued by DM/ ADM/ SDM/ Tehsildar/ Naib Tehsildar/ Registrar/ Sub- Registrar/ Equivalent Land Authority.
- 4. Building Safety Certificate issued by Assistant Engineer and above rank officer of Govt. Department
- 5. Fire Safety Certificate issued by the concerned Fire Department
- 6. Society / Trust / Company registration
- Facility of potable water & Sanitation certificate issued by the Competent Govt. Authority.
 (Note Suggestive formats for all the 07 essential documents are circulated for guidance vide circular no. <u>12/2022</u> dated 14.10.2022)

B. Physical Infrastructure :

The school is required to submit the following infrastructural details at the time of filling online application in PART-B and to get these verified by the inspection committee, at the time of inspection of the school:

- The name of the school is prominently painted / displayed on the façade / entrance gate. Flex boards or other temporary posters displaying the name of the school will not be acceptable.
- Concrete/Pucca boundary wall of not less than 6 ft height, enclosing the school campus/site. Composite boundary walls which are partly concrete and partly grill/mesh/barbed wire will not be acceptable.
- Ramps at the entrance(s) of the school.
- Ramps/lifts for CWSN to access the upper floors of the school(in case of a multistoried school)
- Appropriate laboratory infrastructure for composite science lab, Physics, Chemistry, Biology, Mathematics and Computer lab
- Composite Science Lab in Secondary & Senior Secondary both Schools

Recommendations issued by CBSE, vide circular no. <u>11/2022</u> dated 04.10.2022 may be referred to for guidance

- Well stocked library with adequate reading area
- Well developed indoor and outdoor sports facilities
- Toilet facilities available in the school for boys and girls and urinal station in school toilets with proper partition.
- Separate toilets for CWSN, boys and girls. These should be provided on every floor (in case of multistoried schools)
- Aerial view of school covering school campus, playground, Pucca boundary wall not less than 6 feet all around the school campus/site.
- Verification that no public road, canal or thorough-fare, HT line etc. is passing through the land in which school is located
- No other school / institution should be existing in the same premises.

C. Academic management and Teaching Learning practices of the school

The school shall present relevant records viz appointment of teachers, Counselors and Wellness Teachers and Special Educators, their qualification and other testimonials during the inspection for verification.

The school shall appoint a well-qualified and trained (a) Principal (b) Physical Education Teacher (PET)& (c) Librarian. The school shall invariably present these documents during inspection.

Teaching Learning practices and management of the school shall broadly be assessed by the inspection committee on the following key points. The school is suggested to prepare themselves accordingly.

- School Governance leadership and Management
- Curriculum Design, Planning and Review
- School Life- Teaching , learning –Assessment
- Process of teaching learning in a few classes.
- School life- Safety and Hygiene
- School Life- Inclusion
- Teacher development
- Enabling Resources
- Overall ambience, neat, clean and green environment

D. Constitution of various committees as per Affiliation Bye-Laws & other statutory requirements

The school must constitute the following committees, in compliance to the existing guidelines. The notification of all these committees must reflect with proper name of the Chairman and its Committee Members. The details of the constitution of committee will be verified by the inspection committee during inspection of school:

- a) Sexual Harassment of Women at Workplace (Prevention, Prohibition and Redressal) Act-2013
- b) Protection of Children from Sexual Offences Act- 2012 (POCSO Act),
- c) School Management Committee as per clause 8.1 of Affiliation Bye Laws 2018 of the Board.
- E. The complete Inspection report submitted by the Inspection Committee would be visible to school within 24 hours on submission of online feedback form. The school is expected to acquaint themselves with the CBSE Affiliation/Examination Bye-Laws including subsequent amendments therein/guidelines/directions /User Manual etc. of the Board issued from time to time before applying for the affiliation and subsequently after grant also.
- F. TheschoolisnoteligibletostartclassesIX,X,XIorXII(asthecasemaybe)withoutgrantofaffiliationbytheBoard.

G. Salient points to be followed by the schools before submission of application for Affiliation under different Categories –

- In case of extension and upgradation cases, the latest grant letter received from the Board (fresh/extension/upgradation) to be uploaded.
- Appointment of Special Educator as per rule position 2.4.11 of affiliation bye-laws 2018.
- Wellness Teacher / counsellor as per rule position 2.4.12 of affiliation bye-laws 2018
- The optimum number of students should be as per rule 4.8 of Affiliation Bye-Laws 2018.
- Sufficient qualified teachers as per rule position 5.1 of affiliation bye-laws 2018
- Teacher- pupil ratio as per norms as per rule position 5.4 of affiliation bye-laws 2018

The schools may ensure that the following condition with regard to infrastructure are met before applying for Affiliation -

Infrastructure	Infrastructure M		Rule position	Manuals as
	Sq. ft.	Sq.mtrs.	(Affiliation bye-law 2018)	per the given link
Class Rooms	500	8 m. x 6 m	As per 4.1	N.A.
Composite Science Laboratory (For Secondary Level)	600	9 m. x 6 m	As per 4.2	View
Composite Science Laboratory &	600	9 m. x 6 m		
Separate Physics, Chemistry,				Physics
Biology Laboratories				<u>Chemistry</u>
(For Senior Secondary Level)				<u>Biology</u>
Computer Laboratory	600	9 m. x 6 m	As per 4.4	<u>View</u>
Mathematics Laboratory	500	8 m. x 6 m	As per 4.5	<u>View</u>
Library	1200	14 m. x 8 m	As per 4.3	<u>View</u>
Rooms for extracurricular	Either separa	te hall / room for Music,	As per 4.6	
activities	Dance, Arts	& sports etc. or one		
	multipurpose	hall of adequate size for		
	all these activ	vities.		
Drinking water, Toilets and	The School	will provide adequate	As per 4.7	
other Physical Facilities	•	ootable drinking water on		
	each floor.			
	The school	will provide clean and		
	hygiene toilet			
		of Toilets (Boys)		
	 Toilets 			
	 Urinals with partition 			
	 Toilets for CWSN 			
	Total number of Toilets (Girls)			
	 Toilets 			
	 Urinals with partition 			
	 Toilets 	for CWSN		

Provision for CWSN The School sha	provide proper As per 4.7.3	
-----------------------------------	-----------------------------	--

	facilities like, ramps in toilets and at entry/exit points for wheelchair users and auditory signals in elevators/lifts in accordance with the provisions laid down in RPWD Act-2016. In case the school is running on multi-storied building, access to upper floor through ramp/lift and separate toilet for CWSN, boys and girls in each floor		
Play-ground and sports facilities	 Playground with 200 meters athletics track. Atleast2 outdoor& 3 indoor sports facilities as per prescribed list 	as per 4.7.9 (Board's circular vide no. 03/2021 dated 05-03- 2021& SOP issued vide circular no. 11/2022 dated 04.10.2022	View

All the applicant schools are advised to ensure that the above parameters are fulfilled in all respect and also SOPs laid down in the circular no.11/2022 dated 04.10.2022 are perused vis-à-vis various laboratories, library& Sports facilities are met in order to avoid any rejection of application at the Board's end.

The school shall apply online and upload all the essential documents mentioned above in part 'A' with initial payment of Rs. 10,000/-. The documents will be scrutinized by the Board. In case of incorrect/invalid document are uploaded, observation of the Board shall be reflected in the progress panel. Thereafter, as a single chance, school shall get an opportunity to upload the correct document (s) within the stipulated time and in case of failure to upload the documents, the application shall be rejected summarily and fees paid will be forfeited. No separate representation will be entertained. Thereafter, the school may apply afresh for affiliation.

On successful completion of PART-A, which will be reflected in the progress panel of the application, the school shall fill the PART-B of application and remit the balance fees. The physical inspection of the school will be done by inspection committee appointed by the Board in r/o categories mentioned in <u>Group-A</u> <u>categories</u> above. In similar way virtual inspection of the school shall be done for the categories of application as mentioned in <u>Group-B categories</u> above. The category of application mentioned in <u>Group-C</u> <u>categories</u> above shall be processed through automated mode on the basis of submitted documents as per relevant category wise requirement in the Affiliation Bye-laws 2018.

The detailed Standard Operating Procedure (SOP) to conduct inspection of school is available at link <u>http://saras.cbse.gov.in/SARAS/Home/Information</u> (Chapter 5,6,7) which may be referred by the applicant school to make ready for the inspection process.

Important points -

- Inspection of the school shall be videographed live, by the applicant school, which must cover;
 - A. Essential Documents
 - B. Physical Infrastructure
 - C. Academic management and Teaching Learning practices of the school

As per the list Mentioned above

• Suggestive SOP for preparation of videography during inspection is appended as per following:

Duration of Videography of each area/aspect to be covered

S.No.	Location /Activity to be covered	Recommended Time duration in Minutes
1.	• The name of the school prominently painted /	Upto 5 Minutes
	displayed on the façade / entrance gate.	
	• Boundary wall of school on all sides with aerial view.	
	 Parking and other open area including assembly area 	
2.	Playground with outdoor sports facilities	Upto 3 Minutes Wide angle coverage of
		video
3.	All Laboratories (Science subjects, Computer, Maths	Upto 5 Minutes for all labs
	etc.) including stock register and practical files if any,	
4.	Library	Upto 2 Minutes
5.	Toilets/ Differently abled toilets/ Ramps	Upto 3 Minutes for boys and girls
6.	Drinking water Arrangement	Upto 2 Minutes
7.	Fire Safety Equipment	Up to 2 Minute
8.	Class Rooms : Occupied and Vacant	Upto 3 Minutes in total for each
		standard primary, Middle, secondary &
		Sr. secondary)
9.	Other Rooms such as indoor games facilities, auditorium,	Upto 02 Minutes
	activity rooms wellness rooms etc.	
10.	Faculty interaction / class rooms interaction	Upto3 Minutes
11.	Documents verification	Upto5 Minutes

*Note –No assembly, welcome ceremony, lighting of lamp, felicitation to be organized The videography should include a group photograph of the IC with the school staff.

H. Review Procedure in respect to rejected inspection cases (Through Virtual Mode)

In case after scrutiny of the inspection report, the board finds the school is not eligible for grant of affiliation on specific deficiencies, the same will be conveyed to the schools on its progress panel. The school is given an opportunity to represent their stand before review committee. The school shall apply for review within 30 days of communication of rejection.

- The review committee constituted by the Board will meet within the earliest possible time and the meeting will be conducted in virtual mode or as decided by the Board.
- Two representatives of the applicant school (Chairman/Secretary of the Trust/Principal/Director/Manager) shall represent their case with valid photo ID.
- The school will keep ready all the supporting documents in respect of which deficiencies had been pointed out.
- The complete inspection of the review committee will be recorded on Microsoft Teams.
- After receiving the review committee report, the final decision of the Board will be communicated on the progress panel.

- The Virtual inspection should be covered through professional videography and videography through mobile/tab is not allowed.
- The schools are advised to follow the steps of review process as per the SOP by filling up the login ID credentials in the progress panel.

This issues with the approval of the Competent Authority.

Anwreg Tripeth

(AnuragTripathi) Secretary, CBSE

Distribution to:

- 1. All Managers/Principals of Independent category schools Affiliated to CBSE.
- 2. The Commissioner, KendriyaVidyalayaSangathan, 18 Institutional Area, ShaheedJeet Singh Marg, New Delhi 110016.
- 3. The Commissioner, NavodayaVidyalyaSamiti, B-15, Institutional Area, Sector 62, Noida 201307, District GautamBudh Nagar, Uttar Pradesh.
- 4. The Director of Education, Directorate of Education, Govt. of NCT of Delhi, Old Secretariat, Delhi 110054.
- 5. The Director of Public Instruction (Schools), Union Territory Secretariat, Sector 09, Chandigarh 160017.
- 6. The Director of Education, Govt. of Sikkim, Gangtok, Sikkim 737101.
- 7. The Director of School Education, Govt. of Arunachal Pradesh, Itanagar 791111.
- 8. The Director of Education, Govt. of A& N Islands, Port Blair 744101.
- 9. All Education Secretaries of States/ UTs.
- 10. Deputy Secretary to the Chairman, CBSE for kind information to the Chairman.
- 11. CVO / All HODs of CBSE.
- 12. The Joint Secretary (A & L), CBSE.
- 13. The Head (M&PR), CBSE, Delhi for due Publicity
- 14. All the Regional Directors/ Regional Officers/ COE Heads of CBSE with the request to disseminate the information further.
- 15. The Joint Secretary (IT), CBSE, PreetVihar, Delhi-92 with request to upload the Circular in the main page as well as in the SARAS Portal for information to all stake holders.

Anwreg Tripeth

(AnuragTripathi) Secretary, CBSE





CENTRAL BOARD OF SECONDARY EDUCATION (An Autonomous Organisation under the Ministry of Education, Govt. of India)



CBSE/AFF/2022

Dated 14.10.2022 Circular No. 12/2022

<u>Circular</u>

To,

All the Principals / Heads of Institutions Of the CBSE affiliated schools and Applicant schools to be affiliated with CBSE

Sub.: Suggestive formats of essential documents required for application under various categories of affiliation with CBSE

The schools are intending to apply for fresh affiliation with the Board must ensure to obtain the following 07 essential certificates issued by the concerned authorities as per suggestive format of the Board and upload all essential documents along with online application in PART A on SARAS portal.

The schools already affiliated with CBSE intending for extension, upgradation and other various relevant categories of affiliation are required to possess all 07 essential certificates and to submit along with their online application as required.

The details of the formats of 07 essential certificates are enclosed as per the list appended below:

- 1. Land Certificate issued by DM/ ADM/ SDM/ Tehsildar/ Naib Tehsildar/ Registrar/ Sub-Registrar/ Equivalent Land Authority. (Annexure-X)
- 2. Building Safety Certificate issued by Assistant Engineer and above rank officer of Govt. Department (Annexure-XI)
- 3. Fire Safety Certificate issued by the concerned Fire Department (Annexure-XII)
- 4. Facility of potable water & Sanitation certificate issued by the Competent Govt. Authority. (Annexure-XIII)
- 5. No Objection Certificate from the concerned State/UT Govt. (Annexure-XIV)
- 6. Recognition Certificate from Competent Govt. Educational Authority. (Annexure-XV)
- 7. Society / Trust / Company registration (Annexure-XVI)

All the above 07 essential documents to be uploaded online in English/Hindi language only. In case of, any certificate in vernacular medium, the translated notarized version in English language along with the original in the vernacular medium to be uploaded.

In case of non-submission of these essential certificates as per the suggestive format, the application shall be rejected summarily.

Anwreg Friesthe

(Anurag Tripathi) Secretary



"शिक्षा केन्द्र", २, सामुदायिक केन्द्र, प्रीत विहार, दिल्ली-110092 "SHIKSHA KENDRA" 2, COMMUNITY CENTRE, PREET VIHAR, DELHI-110092



Distribution to:

- 1. All Managers/Principals of Independent category schools Affiliated to CBSE.
- 2. The Commissioner, Kendriya Vidyalaya Sangathan, 18 Institutional Area, Shaheed Jeet Singh Marg, New Delhi 110016.
- 3. The Commissioner, Navodaya Vidyalya Samiti, B-15, Institutional Area, Sector 62, Noida 201307, District Gautam Budh Nagar, Uttar Pradesh.
- 4. The Director of Education, Directorate of Education, Govt. of NCT of Delhi, Old Secretariat, Delhi 110054.
- 5. The Director of Public Instruction (Schools), Union Territory Secretariat, Sector 09, Chandigarh 160017.
- 6. The Director of Education, Govt. of Sikkim, Gangtok, Sikkim 737101.
- 7. The Director of School Education, Govt. of Arunachal Pradesh, Itanagar 791111.
- 8. The Director of Education, Govt. of A& N Islands, Port Blair 744101.
- 9. All Education Secretaries of States/ UTs.
- 10. Deputy Secretary to the Chairman, CBSE for kind information to the Chairman.
- 11. CVO / All HODs of CBSE.
- 12. The Joint Secretary (A & L), CBSE.
- 13. The Head (M&PR), CBSE, Delhi for due Publicity
- 14. All the Regional Directors/ Regional Officers/ COE Heads of CBSE with the request to disseminate the information further.
- 15. The Joint Secretary (IT), CBSE, Preet Vihar, Delhi-92 with request to upload the Circular in the main page as well as in the SARAS Portal for information to all stake holders.

Anureg Tripeth

(Anurag Tripathi) Secretary

CERTIFICATE OF LAND

File No.

Date:

Certified th	at the land measuring	(Area of land	in Square me	ters) is
owned by the	(Name of the owner)	by way of	(Sale D	eed/Conveyance
Deed/Gift Deed/A	llotment Letter etc.	(In case of	allotment of	land, if it is not
perpetual, periodic	ity of allotment to be mention	ed from	to).

It is further certified that owner of the land has leased the said land to <u>(In case of lease /sub- lease only)</u> (Name of the School/Society/Trust/Company under Section 8 of companies Act, 2013) fully described in the schedule mentioned hereinafter with the following details for a period of <u>years from</u> to

SL	Particulars	Details
1.	Plot No. (s)/ Survey No. (s)/Khasra No. (s)/Khata	
	No.(s)/Khatauni No.(s)	
2.	Name of street/village, Sub Division, District and	
	State	

It is certified that the said entire land comprise of a single contiguous plot of land. It is further certified that (Name of the School with name of street, village, sub-division and district) run by name of....... (Society / Trust / Company under Section 8 of companies Act, 2013) is located on the said plot of land.

THE SCHEDULED OF LAND ABOVE REFERRED TO

:

:

North	
East	:
West	:
South	

DM/ ADM/ SDM/ TEHSILDAR/ NAIB TEHSILDAR/ REGISTRAR/ SUB- REGISTRAR/EQUIVALENT LAND AUTHORITY

(Stamp and Signature of the land authority)

(Name of Officer)

(Name of District)

* The filled up certificate should be either in Hindi or English. If it is issued in vernacular language, translated notarized version in English be uploaded along with the original vernacular certificate as a single pdf.

APPNENDIX - XI

BUILDING SAFETY CERTIFICATE

No.

Dated:

Certified that the existing building (name of the building or premises) at (address) comprised of basement(s) and (upper floors) owned/occupied by (name of the Institution) have complied with the Building safety requirements in accordance with National Building code Rules, and verified by the officers concerned of (Name of Department/ Govt.) on.....(date of inspection) in the presence of (name and addresses of the Manager/Secretary or his representative) and that the building/premises is fit for occupancy upto classes (X/ XII) with effect from for a period of years in accordance with rule and subject to compliance of the specific conditions as appended. 1.

2.

3.

4.

Issued on by

* Strike out whichever is not applicable.

Signature with Seal :

Name :

Designation :

Name & Address of Department/ Office:

(Assistant Engineer & above officer of concerned Govt. Department only)

Note: This certificate should be signed / issued by Assistant Engineer & above officer of concerned Govt. Department only

* The filled up certificate should be either in Hindi or English. If it is issued in vernacular language, translated notarized version in English be uploaded along with the original vernacular certificate as a single pdf.

APPENDIX - XII

FIRE SAFETY CERTIFICATE

No.			Dated:		
			(name of the		
building		premises)	at 		
(name of the ir accordance wit Fire Service representative)	nstitution) have comp th rule of State/ UT F on	lied with the fire preventi ire Service Rules, and ve (date of insp and addresses of th uilding/ premises is fi With effect from	on and fire safety requirements in erified by the officers concerned of pection) in the presence of e Manager/ Secretary or his t for occupancy upto classes 		
conditions as a					
1. 2. 3. 4.					
Issued of	on	(date of issue) at	(place) by		
*Strike out whic	chever is not applicab	le.			
		Signature with S	Seal:		
		Name	:		
		Designation	:		
		Name & Address	of Department/ Office:		
То					
(Name & Add	ress of the Institutio	on)			
		ENDORSEMENT			
-		•	d cancelled an annulled due to		
(reasons to be					

(Name and designation of the authorized signatory)

* The filled up certificate should be either in Hindi or English. If it is issued in vernacular language, translated notarized version in English be uploaded along with the original vernacular certificate as a single pdf.

Dated:

PROFORMA FOR SAFE DRINKING WATER AND SANITARY CONDITION CERTIFICATE

The above is valid for a period of

Signature with Sea	l:
Name	:
Designation	:
Name & Address of	f the Office / Department :

То

No.

.....

.....

(Name & Address of the Institution)

* The filled up certificate should be either in Hindi or English. If it is issued in vernacular language, translated notarized version in English be uploaded along with the original vernacular certificate as a single pdf.

APPENDIX - XIV

Office Memorandum No.			Date:	
	(Name &	Address of State Edu	ucation Department)	
From:			То	
	e and Address of issuing		(Name& Address of	school)
Sir/Ma	ıdam,			
Sub:	Issue of No Objection (Name & Address of Education—Regarding.	school) for affiliation		
Ref:				
In the	reference cited			(Name &

	Telefe	nice		. onec	I,										(เงลเ	ne	α
Addres	s of	sch	ool)	Run	by						•••••				(Nan	ne	&
Addres	s of	Τrι	ust/	Societ	у /	Com	pany)	(Reg	ister	ed	in S	Sub	Re	gistra	ar C	Offic	э,
				.) is	acco	orded	"Cert	ificate	of	Re	cogn	ition"	fror	n the	acad	dem	ic
year		1	io			for	Classe	es I to '	VIII S	Stand	dard	unde	r seo	ction	18 of	Rig	nt
of Chi	dren	to	Free	and	Con	npulso	ry Ec	lucation	n A	\ct-	2009	an	d F	Rule		(сf
								(State	Act/	Rule	es).						

Details of School

- 1. Name :
- 2. Survey No :
- 3. Revenue Village / City:
- 4. Taluk :
- 5. Total area of land:
- 6. Recognition Code :

The Department(Name & Address of State EducationDepartment)hasNoObjectionfortheCorrespondentofthethe

The School Management Shall be having full responsibility if any court case arise in this regard. The details furnished if any by the management is found to be false or incorrect at any stage, this No Objection Certificate is liable to be cancelled

Signature with Seal:

Name of issuing authority:

Designation:

Copy To:

- 2. The Secretary, Central Board of Secondary Education, 2 Community Centre, Preet Vihar, Delhi 110092

* The filled up certificate should be either in Hindi or English. If it is issued in vernacular language, translated notarized version in English be uploaded along with the original vernacular certificate as a single pdf.

CERTIFICATE OF RECOGNITION

.....

(Name & Address of the issuing authority)

No.

Date:

То

.....

.....

(Name & Address of the school)

Sir/ Madam,

Ref:

The above recognition is subject to the following conditions:-

- 2. The grant of recognition is available initially for classes I to VIII standard and to be extended for Secondary /Senior Secondary classes subsequently in due course of time.
- 4. The school shall admit in pre-school / class I to the extent of (%age) of the strength in each class, children belonging to Weaker Section and Disadvantaged Group in the neighborhood and provide free and compulsory elementary education till its completion.
- 5. The school shall maintain a separate bank account for the purpose of reimbursement.

- 6. The school shall not collect any capitation fee and subject the child or his or her parent or guardian to any screening procedure.
- 7. The school shall not deny admission to any child,
 - a. For lack of age proof if such admission is sought subsequent to the extended period prescribed for admission.
 - b. On the ground of religion, caste or race, place of birth or any of them.
- 8. The school shall ensure that,
 - a. No child admitted shall be held back in any class or expelled from school till the completion of elementary education in a school.
 - b. No child shall be subjected to physical punishment or mental harassment.
 - c. No child is required to pass any board examination till the completion of elementary education.
 - d. Inclusion of students with disabilities/ special need as per provision of the (rule/ clause of State Act).
 - e. The teachers are recruited with minimum qualifications as laid under (rule/ clause of the state Act).
 - f. The teachers perform his duties specified under (rule/ clause of the state Act).
- 9. The school shall follow the syllabus on the basis of curriculum laid down by appropriate authority.
- 10. The school shall maintain the standards and norms as specified in (rule/ clause of the state Act).
- 11. No unrecognized classes shall run within the premises of the school or outside in the name of school.
- 12. The school building plan must have been approved by the current rules or G. Os. The school building or other structures and the grounds are used only for the purposes of education and skill development. Construction work within the compound should not be carried out in school working hours and safety measures in all respect are under whole responsibility of the managements.
- 13. The school is run by a society registered under the (Act under with Society is registered), or a public trust constituted under any law for the time being in force.
- 14. The school is not run for profit to any individual, group or association of individuals or any other persons.
- 15. The accounts should be audited and certified by a Chartered Accountant and proper accounts statements should be prepared.
- 16. The school shall furnish such reports and information as may be required by the competent authority from time to time and shall comply with such instructions of the State Government or the competent authority as may be issued to secure the continued fulfillment of the condition of recognition or the removal of deficiencies in working of the school.
- 17. (language subject) shall be taught as a subject from in standards I to X in all schools notified under(concerned Act/ rule) from academic session recognition is granted.

- 18. The school shall abided by the provisions of the (State Act/ Rules).
- 19. The certificates of recognition issued by the department shall be subject to the fulfillment of deficiencies if any pointed out by the department at any stage/ time.
- 20. The management shall rectify the deficiencies pointed out in infrastructure or administration by the authorities.
- 21. The management shall apply for renewal of recognition three months before the expiry of this order to this (Name & Address of the certificate issuing authority).
- 22. The management shall follow the directions issued by the Government/ Department form time to time keeping in view of the safety and security of the children and the overall administration of the school.
- 23. The recognition shall be withdrawn if any contravention of the provisions of the Act, Rule or the conditions of recognition are found and proved.

Seal & Signature of issuing authority

Name & Address of issuing authority

* The filled up certificate should be either in Hindi or English. If it is issued in vernacular language, translated notarized version in English be uploaded along with the original vernacular certificate as a single pdf.

CERTIFICATE OF REGISTRATION OF SOCIETIES

I hereby certify that ______ (society name with address) has this day been registered under the Societies Registration Act __XXI of 1860 __.

Given under my hand at _____(place)___ this ____(date of registration) ____ day of (month) ____ Two thousand _____(year).

Seal & Signature of Registrar of Societies

Place :

Date :

* The filled up certificate should be either in Hindi or English. If it is issued in vernacular language, translated notarized version in English be uploaded along with the original vernacular certificate as a single pdf.



To,



(शिक्षा मंत्रालय, भारत सरकार के अधीन एक स्वायत्त संगठन) CENTRAL BOARD OF SECONDARY EDUCATION

(An Autonomous Organisation under the Ministry of Education, Govt. of India)

Dated 04.10.2022 Circular no. 11/2022

CBSE/AFF/2022

Subject: Recommendation of infrastructure and facilities in the Laboratories and Library & Sports

Dear Principals,

All the Heads of Schools

The National Education Policy 2020 has emphasized the importance of hands on learning and learning by doing, besides ensuring that the school becomes a centre for holistic development of students. Laboratories, library and Sports are integral to the learning process in a school.

Laboratories aim to create opportunities to provide students with hands-on experience of laboratory experiments, to bridge the gap between theoretical concepts and their application in everyday life. Students can also learn technological and scientific skills if they participate in various laboratory exercises.

Library plays a fundamental role in learning process and holistic development of students. It provides various academic resources, such as educational materials, trainings courses, scientific publications, technological research etc. Library also plays important role to develop communication skills (reading, writing, speaking and listening) amongst the students.

Sports develop the various skills in the students like patience, discipline, learning from failure, Sportsmanship, teamwork, leadership etc. and contribute to the physical & mental well being of students.

In the light of the above, CBSE has issued guidelines on the minimum infrastructure requirement for Labs, Library and Sports facilities in CBSE Affiliated schools, in consonance with its Bye-Laws.

Besides the above, the board has also laid down SOPs, do's and don'ts for these workspaces, which the schools, students, teachers and other staff should follow to ensure their safety and well being.

These guidelines have been issued for the following categories:

1. <u>Composite Science Laboratory</u> (Compulsory for Secondary and Senior Secondary both schools

- Exclusively for students of Secondary classes)
- (Compulsory for students of Physics subject of Senior Secondary schools) 2. Physics Laboratory
 - (Compulsory for students of Chemistry subject of Senior Secondary schools) Chemistry Laboratory (Compulsory for students of Biology subject of Senior Secondary schools)
- 4. Biology Laboratory 5. Mathematics Laboratory (Compulsory for Middle, Secondary and Senior Secondary schools)
- Computer Science Laboratory (Compulsory for Middle, Secondary and Senior Secondary schools) 6.
- 7. Library

3.

- Sports Infrastructure 8.
- (Compulsory for Middle, Secondary and Senior Secondary schools)
- (Compulsory for Middle, Secondary and Senior Secondary schools)

It is recommended that all the affiliated schools with CBSE and the schools seeking affiliation with the Board may follow the SOPs / guidelines (see Annexure) of Physics, Chemistry, Biology, Mathematics, Computer Science, Composite Science Laboratories and Library & Sports infrastructure.

Anwieg Tripeth

(Anurag Tripathi) Secretary, CBSE



"शिक्षा केन्द्र", २, सामुदायिक केन्द्र, प्रीत विहार, दिल्ली-110092 "SHIKSHA KENDRA" 2, COMMUNITY CENTRE, PREET VIHAR, DELHI-110092



Essential Standard Operating Procedure (SOP) Required for Affiliation with CBSE Composite Science Laboratory

CENTRAL BOARD OF SECONDARY EDUCATION

1. Introduction:

Laboratories aim to create opportunities to provide students with hands-on experience of laboratory experiments, which could bridge the gap between theoretical concepts and their application in everyday life. The laboratory performance is based on the idea that science focuses on hands-on, minds-on observational activities and that these activities help students make connections between various scientific concepts and real-life experiences. If students are to make use of any technology/ scientific skills in their classrooms, they must learn to make observations, formulate hypotheses, conduct experiments, collect data, use appropriate tools, analyse the data and interpret the obtained results. The practicals enable students to connect to other science areas, communicate the information effectively, and argue their conclusions logically. Students can learn these skills if they can participate in various laboratory exercises. In the study of Science, practicals are given special consideration as they are necessary to stimulate creativity, curiosity and critical thinking among students. Moreover, practicals help increase students' engagement, thus boosting their interest in the subject.

School labs are an excellent place for students which help them enhance their learning by understanding the theoretical concepts of science taught in classrooms. Well-designed laboratories make science experiments fun and help students achieve good academic results. It helps to close the gap in the achievement of learning outcomes, and classroom transactions will shift towards competency-based learning and education. Hence, a well-equipped Science Laboratory is required in every school to:

- Make learning Holistic, Integrated, Enjoyable, and Engaging
- Develop conceptual understanding giving a strong emphasis on Experiential learning in all stages of science education to move toward Competency-focussed education.
- Provide opportunities to students for hands-on learning to observe, experiment and innovate
- Fulfill curricular expectations in a holistic manner
- Create and facilitate a culture of research from the school level itself
- Promote collaborative learning

2. Curricular expectations

At this stage learners are expected to:

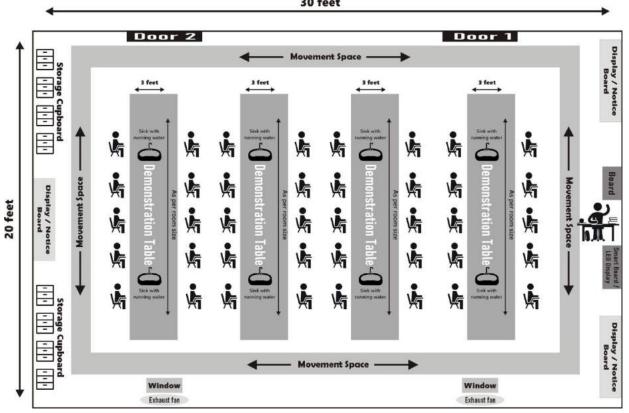
- Develop understanding of concepts, principles, theories, and laws governing the physical world, consistent with the stage of cognitive development.
- Develop ability to acquire and use the methods and processes of science, such as observing, questioning, planning investigations, hypothesizing, collecting, analyzing and interpreting data, communicating explanations with evidences, justifying explanations, thinking critically to consider and evaluate alternative explanation, etc.
- Conduct experiments, also involving quantitative measurements.
- Appreciate how concepts of science evolve with time giving importance to its historical prospective.
- Develop scientific temper (objectivity, critical thinking, freedom from fear and prejudice, etc.).
- Nurture natural curiosity, aesthetic sense, and creativity.
- Imbibe the values of honesty, integrity, cooperation, concern for life and preservation of environment.
- Develop respect for human dignity and rights, equity and equality.

3. Pedagogy of Science education as recommended by National Education Policy 2020:

- Chapter 4 of NEP 2020 'Curriculum and Pedagogy in Schools: Learning Should be Holistic, • Integrated, Enjoyable, and Engaging' has laid a wide emphasis on Experiential learning in all stages of science education in Para 4.6.
- Chapter 7 of NEP 2020 in Para 7.5 has mentioned the importance of well-equipped science laboratories for strong science education.
- According to Para 12.1 Effective learning requires a comprehensive approach that involves appropriate curriculum, engaging pedagogy, continuous formative assessment, and adequate student support. The curriculum must be interesting and relevant, and updated regularly to align with the latest knowledge requirements and to meet specified learning outcomes which can be made possible by well-equipped science laboratories.

To align with the recommendations of NEP and for the convenience and clarity of all stakeholders, CBSE has prepared SOPs for laying down the requirements for Composite Science Laboratory in schools. The present SOP also illustrates adequately the safety rules for students and instructions for teachers in this regard. The SOP also attempt to sensitize schools about proper management of waste generated during the practical exercise carried out by the students. It is hoped that the SOPs will be helpful for schools and students in adopting basic rules for safe behaviour and hygiene, to avoid accidents in the laboratory.

4. Model Layout of Composite Science Laboratory



Model of Composite Science Lab

30 feet

5. Infrastructure needed for Composite Science Laboratory:

Recommendations for Infrastructure

S. No.	Category / Materials needed	Requirements
1	Physical Infrastructure	Minimum Lab. Room size 600 Sq.ft.
2	Storage	• A separate room or cupboards within lab for consumables and non- consumables items in the lock and key mechanism, thus ensuring a safety, dust and vermin-free environment.
3	Teaching facility	 Preferably an intelligent board with an internet Facility or white / green board.
4	Demonstration Table	 The demonstration table should also have a sink along with a water tap. In the laboratory, seats are made available to the students, so students sit at the allotted place and note the instructionsfrom the teacher. 40 seating facilities (lab stools)
5	Display / Notice Board	 Do's & Don'ts/ rules for the laboratory use/ safety procedures List of practical activities Timetable- (laboratory timetable) Emergency Contact numbers
6	Gas/ heating	Preferably gas pipeline. (2 heating burners)
7	Sink with Water supply	8 sinks with water supply
8	Waste management	 02 bins to be installed for biodegradable and non - biodegradable waste. Flammable chemicals bottles must be packed separately. Empty chemical bottles can be packed in cartons/sacks. Disposal must be sent to the Material Management Division of the school.
9	Fire extinguisher	• To be installed at a prominent place within the laboratory or in the corridor outside the laboratory.
10	Exhaust fans	• 2 in number
11	Medical First Aid Kit	• 2 in number
12	Heating facility	• One Heater should be available in the lab to conduct Heat related experiments

6. Minimum requirement of equipment / items for a Composite Science laboratory

S. No	Materials Required	Requirement	S. No	Materials Required	Requirement
1	Assembled Microscope	10	26	Concave Lens	10
2	Test Tubes	10	27	Separating Funnel	10
3	Boiling Tubes	20	28	China Dish	10
4	Beakers (100ml)	10	29	Petri Dish	10
5	Beakers (500ml)	5	30	Needles (To keep the Coverslips)	10
6	Conical Flask	5	31	Laboratory Thermometer	10
7	Tripod Stand	10	32	Spring Balance (0-250 gm)	4
8	Wire Gauze	10	33	U-Shaped Magnet	5
9	Filter Paper	10 Boxes	34	Specimens	20
10	Assembling Box (Wooden Box for keeping Few Things)	5	35	Permanent Slides	80
11	Funnel (Small) (Both Glass and Plastic one)	10+10	36	Pin Hole Camera	4
12	Funnel (Big) (Both Glass and Plastic one)	5+5	37	Kaleidoscope	5
13	Spatula	20	38	Magnetic Compass	5
14	Round Bottom Flask (Small)	5	39	Bar Magnet	10
15	Laboratory Thermometer	10	40	Iron Fillings	4 Boxes
16	Glass Rod	10	41	Iron Stand	4
17	Droppers (Big+Small)	10+10	42	Thumb Pins	2 Box
18	Deflagrating Spoon	5	43	Bunsen Burners	To be attached to gassupply accordingly
19	Plane Mirrors	10	44	Glass prism	4
20	Stands for plane Mirrors	10 Pairs	45	Gas Jar	4
21	Test Tube Holder	10	46	Pair of Tongs	5
22	Scissors	4	47	Laptop/ Desktop Set	2 set up
23	Charts for Display	15	48	Convex Mirror	10
24	Portraits (as per choice)	20	49	Convex Lens	10
25	Concave Mirror	10			

a) List of Non-Consumable Items (for a batch of 40 students):

b) List of Consumable Items (for a batch of 40 students at any given time):

S. No	Materials Required	Requirement
1	Hand Wash	2 Bottles
2	Hand Sanitizer	2 Bottles
3	Iodine Solution	200 ml
4	Copper Sulphate	200 gm
5	Sodium Hydroxide pallets	200 gm
6	Matchboxes	3
7	Slides	10 Boxes
8	Cover Slips	10 Boxes
9	Alcohol	1000 ml
10	Litmus Paper (Red and Blue)	20 Booklets Each
11	Sodium Chloride	2000gm
12	Hydrochloric Acid (Both Dilute and Concentrated)	200 ml each
13	Methyl Orange	2 Bottle
14	Phenolphthalein	2 Bottle
15	Lime Water	
16	Magnesium Ribbon	4 Coils
17	Sulphur Powder	200 gm
18	Zinc Granules	2 Bottle

c) Biological Science requirements (for a batch of 40 students at any given time):

S. No.	Specimen Required	Number
1	Insectivorous Plants	3
2	Hydrilla	2
3	Model of different types of teeth	2
4	Model of a Simple pendulum	2
5	Life Cycle of Silkmoth	2
6	Root Nodules (Rhizobium)	2

d) Equipments and items Requirements (for a batch of 40 students at any given time):

S.	Permanent Slides Required	Number
No.		
1	Different Shapes of Bacteria (Bacilli, Cocci,Spirilla)	2 Each
2	Amoeba	2
3	Amoeba- Binary Fission	2
4	Hydra	2
5	Bread Mould	2
6	Spirogyra	2
7	Budding in Yeast	2
8	Paramecium	2
9	Chlamydomonas	2

7. Safety guidelines

In order to ensure the safety of students in Science Laboratories, the following provisions are mandatory:

List of general SOP applicable at all times

- Two wide doors for unobstructed exits from the laboratory.
- An adequate number of fire extinguishers near laboratory.
- Periodically checking vulnerable points in the laboratory about the possibility of mishaps.
- It should be ensured that gas fittings in the laboratory fulfill the desired norms and standards.
- Periodical checking of electrical fittings/ insulations for replacement and repairs
- Timely and repeated instructions to students for carefully handling chemicals and equipment in the laboratory.
- Display of do's and don'ts in the laboratory at prominent places.
- Safe and secure storage of all chemicals and equipments.
- Proper labelling and upkeep of chemicals and equipments.
- Proper safety and protection provisions include a fume hood, goggles and gloves whiledoing practical work.
- Careful supervision of students while doing practical work.
- Advance precautionary arrangements to meet any emergencies.
- Conduct any additional experimental work only under supervision and with due advance permission.
- Availability of First Aid and basic medical facilities in the school.

General work procedure for students

- When entering a laboratory, avoid touching equipment, chemicals, electrical and electronic devices, or other materials until you are instructed to do so.
- The students should be careful when doing electricity experiments.
- He/she should not touch any wires if his/her hands are wet, even for low voltage equipment.
- Follow all written and verbal instructions carefully given by the teacher/instructor.
- Do not start any practical work unless you are clear about its directions. Ask your teacherbefore proceeding with the activity.
- Be cautious at all times in the laboratory. Call the teacher immediately if you notice anyrisky conditions.
- Never work alone in the laboratory. The presence of a teacher or supervisor is necessary.
- In case of spillage, breakage or injury, report to the teacher instantly: stay calm.
- Do not taste or smell any chemical present in the laboratory.
- When removing an electrical plug from its socket, switch off and grasp the plug, not the electrical cord. Hands must be dry when touching an electrical switch, plug or outlet / socket.
- Never return unused chemicals to their original container.
- Do not take any chemicals away from the laboratory premises.
- Do not immerse hot glassware in cold water, as the glassware may break. Put the heated glassware in a different place to be cooled.
- Never look into a container that is being heated. Always observe containers from sideways.
- If the Bunsen burner goes out accidentally, immediately turn off the control device/ gas supply.
- Never leave a lit burner unattended.
- Wash your hands with liquid soap and water on leaving the laboratory.

Essential Standard Operating Procedure (SOP) Required for Affiliation with CBSE **Physics Laboratory**



CENTRAL BOARD OF SECONDARY EDUCATION

1. Introduction

Laboratories aim to create opportunities to provide students with hands-on experience of laboratory experiments, which could bridge the gap between theoretical concepts and their application in everyday life. The laboratory performance is based on the idea that science focuses on hands-on, minds-on observational activities and that these activities help students make connections between various scientific concepts and real-life experiences. If students are to make use of any technology/ scientific skills in their classrooms, they must learn to make observations, formulate hypotheses, conduct experiments, collect data, use appropriate tools, analyse the data and interpret the obtained results. The practicals enable students to connect to other science areas, communicate the information effectively, and argue their conclusions logically. Students can learn these skills if they can participate in various laboratory exercises.

In the study of Physics, practicals are given special consideration as they are necessary to stimulate creativity, curiosity and critical thinking among students. Moreover, practicals help increase students' engagement, thus boosting their interest in the subject. School labs are an excellent place for students which help them enhance their learning by understanding the theoretical concepts of science taught in classrooms. Well-designed laboratories make science experiments fun and help students achieve good academic results. It helps to close the gap in the achievement of learning outcomes, and classroom transactions will shift towards competency-based learning and education. Hence, a well-equipped Science Laboratory is required in every school to:

- Make learning Holistic, Integrated, Enjoyable, and Engaging
- Develop conceptual understanding giving a strong emphasis on Experiential learning in all stages of science education to move toward Competency-focussed education.
- Provide opportunities to students for hands-on learning to observe, experiment and innovate
- Fulfill curricular expectations in a holistic manner
- Create and facilitate a culture of research from the school level itself
- Promote collaborative learning.

2. Curricular expectations:

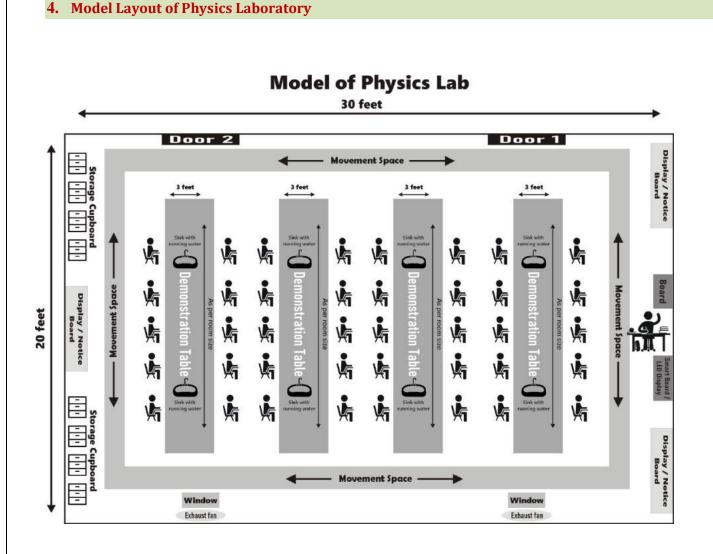
As per the NCERT Learning Outcomes at Senior Secondary Stage, at this stage Learners are expected to:

- develop interest to study physics as a discipline;
- strengthen the concepts developed at the secondary stage to acquire firm ground work and foundation for further learning of Physics more effectively and learning the relationship with real life situations;
- apply reasoning to develop conceptual understanding of Physics concepts;
- realize and appreciate the interface of Physics with other disciplines
- get exposure to different processes used in Physics-related industrial and technological applications;
- develop process-skills and experimental, observational, manipulative, decision-making and investigatory skills;
- synthesize various science/physics concepts to solve problems and thinking critically in the process of learning Physics;
- understand the relationship between nature and matter on scientific basis, develop positive scientific attitude, and appreciate the contribution of Physics towards the improvement of quality of life and human welfare;
- comprehend the contemporary knowledge and develop aesthetic sensibilities.
- appreciate the role and impact of Physics and technology, and their linkages with
- overall national development.

3. Pedagogy of Science education as recommended by National Education Policy 2020:

- Chapter 4 of NEP 2020 'Curriculum and Pedagogy in Schools: Learning Should be Holistic, Integrated, Enjoyable, and Engaging' has laid a wide emphasis on Experiential learning in all stages of science education in Para 4.6.
- Chapter 7 of NEP 2020 in Para 7.5 has mentioned the importance of well-equipped science laboratories for strong science education.
- According to Para 12.1 Effective learning requires a comprehensive approach that involves appropriate curriculum, engaging pedagogy, continuous formative assessment, and adequate student support. The curriculum must be interesting and relevant, and updated regularly to align with the latest knowledge requirements and to meet specified learning outcomes which can be made possible by well-equipped science laboratories.

To align with the recommendations of NEP and for the convenience and clarity of all stakeholders, CBSE has prepared SOPs for laying down the requirements for Physics Laboratory in schools. The present SOP also illustrate adequately the safety rules for students and instructions for teachers in this regard. The SOP also attempt to sensitize schools about proper management of waste generated during the practical exercise carried out by the students. It is hoped that the SOPs will be helpful for schools and students in adopting basic rules for safe behaviour and hygiene, to avoid accidents in the laboratory.



5. Infrastructure needed for Physics Laboratory:

Recommendations for Infrastructure

S. No.	Category / Materials needed	Requirements			
1	Physical Infrastructure	Minimum Lab. Room size 600 Sq.ft.			
2	Storage	• A separate room or cupboards within lab for consumables and non- consumables items in the lock and key mechanism, thus ensuring a safety, dust and vermin-free environment.			
3	Teaching facility	 Preferably an intelligent board with an internet Facility or white / green board. 			
4	Demonstration Table	 The demonstration table should also have a sink along with a water tap. In the laboratory, seats are made available to the students, so students sit at the allotted place and note the instructionsfrom the teacher. 40 seating facilities (lab stools) 			
5	Display / Notice Board	 Do's & Don'ts/ rules for the laboratory use/ safety procedures List of practical activities Timetable- (laboratory timetable) Emergency Contact numbers 			
6	Gas/ heating	Preferably gas pipeline. (2 heating burners)			
7	Sink with Water supply	• 8 sinks with water supply			
8	Waste management	 02 bins to be installed for biodegradable and non - biodegradable waste. Flammable chemicals bottles must be packed separately. Empty chemical bottles can be packed in cartons/sacks. Disposal must be sent to the Material Management Division of the school. 			
9	Fire extinguisher	• To be installed at a prominent place within the laboratory or in the corridor outside the laboratory.			
10	Exhaust fans	• 2 in number			
11	Medical First Aid Kit	• 2 in number			
12	Heating facility	• One Heater should be available in the lab to conduct Heat related experiments			

6. Minimum requirement of equipment / items for a Physics laboratory

a) List of Non-Consumable Items (for a batch of 40 students):

S. No	Materials Required	Requirement	S. No	Materials Required	Requirement
1	Ammeters different range	10	27	Rheostat	10
2	Battery eliminator	10	28	Resistance coil different	20
				range 1-5 ohms)	
3	Daniell cell	8	29	Resonance apparatus	8
4	Drawing board	30	30	Spherometer	30
5	Friction apparatus complete	8	31	Screw gauge	20
	set with weight box				
6	Galvanometer	10	32	Wooden scale (1-50 cm,	10 each
				1-100 cm)	
7	Parallelogram apparatus	10	33	Stopwatch	8
8	Key one way	20	34	Sonometer	8
9	Jockey pencil type	10	35	Sprit level	4
10	Two-way key	8	36	Thermometer	10
11	Laclanche cell	8	37	Tuning fork (250	5 each
				Hz, 480 Hz and 512	
				Hz) withpad	
12	Meter bridge	8	38	Vernier calliper	20
13	Multimeter digital	4	39	Voltmeter (different	20
				range)	
14	Multimeter manual	4	40	Beakers	10
15	Magnetic compass	10	41	Connecting wires	1 Kg
16	Optical bench (1 meter	10	42	Charts for display (bio	20
	long			visuals)	
17	Prism (Indian glass)	30	43	Portraits (as per choice)	20
18	Potentiometer	8	44	Concave mirror	10
19	Plier	5	45	Convex mirror	10
20	Cutter	5	46	Convex lens	10
21	Screwdriver	5	47	Concave lens	10
22	Scissor	5	48	Wedge knife edge (for	10
				sonometer)	
23	Resistance box (different	5 each	49	Glass slab	30
	range 0.1 to 10 ohm)				
	• 1 to 10 ohms				
	• 1 to 100 ohms				
	• 1 to 1000 ohms				
	• 1 to 100000 ohms				
24	Dry cell 10g (chargeable)	10	50	Pendulum box	20
25	Dry cell charger	8	51	Cork rubber 1.5 inches	20
26	Helical spring apparatus	8	52	Hanger weights 500 gm	8 set
	with weights				

S. No.	Materials Required	Requirement	S. No.	Materials Required	Requirement
53	Insulated copper wire	500 gm	71	Laptop/ desktop set	2 setup
54	Meter tape (1-100 meter)	4 roll	72	Balance (Physical)	2
55	Soldering iron	4	73	Boyle's law apparatus	2
56	Spring balance (0-250 gm)	10	74	Fortnis Barometer	2
57	U-shaped magnet	5	75	Metallic Cylinders	2
58	Copper calorimeter	2	76	Metal Sphere	2
59	Epidiascope	2	77	SG Bottles	2
60	Newton's Disc	2	78	Grave sand apparatus	2
61	Telescope	2	79	Young's Modulus	2
62	Camera	2	80	Spectrometer	2
63	Barometer tube	2	81	Hydrometer	2
64	Lactometer	2	82	Spirit Level	2
65	Stove (Oil)	2	83	Potentiometer	2
66	Electric bell	2	84	Silk and cat skin pieces	2
67	Proof Plane	2	85	Gold leaf electroscope	2
68	Binoculars	2	86	Tuning fork	2
69	Soldering rods	2			
70	P-N junction diode set up	4			

b) List of Consumable Items (for a batch of 40 students at any given time):

S. No.	Equipment	Requirement
1	Ammonium Chloride`	500 gm
2	All Pins 1.5 "	2 Packets
3	Copper Sulphate	500 gm
4	Drawing Pins	6 Packets
5	Thread Rolls	1 Roll

7. Safety guidelines

In order to ensure the safety of students in Science Laboratories, the following provisions are mandatory:

List of general SOP applicable at all times

- Two wide doors for unobstructed exits from the laboratory.
- An adequate number of fire extinguishers near laboratory.
- Periodically checking vulnerable points in the laboratory about the possibility of mishaps.
- It should be ensured that gas fittings in the laboratory fulfill the desired norms and standards.
- Periodical checking of electrical fittings/ insulations for replacement and repairs
- Timely and repeated instructions to students for carefully handling equipment in the laboratory.
- Display of do's and don'ts in the laboratory at prominent places.
- Safe and secure storage of all equipments.
- Proper labelling and upkeep of equipments/items.
- Proper safety and protection provisions include a fume hood, goggles and gloves while doing practical work.
- Careful supervision of students while doing practical work.
- Advance precautionary arrangements to meet any emergencies.
- Conduct any additional experimental work only under supervision and with due advance permission.
- Availability of First Aid and basic medical facilities in the school.
- Proper location of the laboratories.

General work procedure for students

- When entering a laboratory, avoid touching equipment, chemicals, electrical and electronic devices, or other materials until you are instructed to do so.
- The students should be careful when doing electricity experiments.
- He/she should not touch any wires if his/her hands are wet, even for low voltage equipment.
- Do not start any practical work unless you are clear about its directions. Ask your teacher before proceeding with the activity.
- Be cautious at all times in the laboratory. Call the teacher immediately if you notice any risky conditions.
- Never work alone in the laboratory. The presence of a teacher or supervisor is necessary.
- In case of spillage, breakage or injury, report to the teacher instantly: stay calm.
- When removing an electrical plug from its socket, switch off and grasp the plug, not the electrical cord. Hands must be dry when touching an electrical switch, plug or outlet/ socket.
- Never return unused chemicals to their original container.
- Do not immerse hot glassware in cold water, as the glassware may break. Put the heated glassware in a different place to be cooled.
- Never look into a container that is being heated. Always observe containers from sideways.
- If the Bunsen burner goes out accidentally, immediately turn off the control device/ gas supply.
- Never leave a lit burner unattended.
- Wash your hands with liquid soap and water on leaving the laboratory.

Essential Standard Operating Procedure (SOP) Required for Affiliation with CBSE **Chemistry Laboratory**



CENTRAL BOARD OF SECONDARY EDUCATION

1. Introduction

Laboratories aim to create opportunities to provide students with hands-on experience of laboratory experiments, which could bridge the gap between theoretical concepts and their application in everyday life. The laboratory performance is based on the idea that science focuses on hands-on, minds-on observational activities and that these activities help students make connections between various scientific concepts and real-life experiences. If students are to make use of any technology/ scientific skills in their classrooms, they must learn to make observations, formulate hypotheses, conduct experiments, collect data, use appropriate tools, analyse the data and interpret the obtained results. The practical enable students to connect to other science areas, communicate the information effectively, and argue their conclusions logically. Students can learn these skills if they can participate in various laboratory exercises. Hence, a well-equipped Science Laboratory is required in every school to:

- 1. make learning Holistic, Integrated, Enjoyable, and Engaging
- **2.** Develop conceptual understanding giving a strong emphasis on Experiential learning in all stages of science education to move toward Competency-focussed education.
- 3. provide opportunities to students for hands-on learning to observe, experiment and innovate
- 4. fulfill curricular expectations in a holistic manner
- 5. create and facilitate a culture of research from the school level itself

2. Curricular Expectations

At the Senior Secondary stage, learners who have opted for Chemistry as one of the disciplines for study are expected to:

•	
i.	Develop an interest in students to study chemistry as discipline;
ii.	Gain understanding of basic principles in chemistry while retaining the excitement in
	chemistry;
iii.	Develop per caption for chemistry not only as a discipline of science but make them realize the
	need and importance in the world around us;
iv.	Strengthens the concepts developed at the secondary stage and to provide firm foundation for
	further learning of Chemistry at tertiary level more effectively;
v.	Develop ability to acquire and use the methods and processes of science, such as, observing,
	questioning, planning investigations, hypothesizing, collecting, analysing and interpreting data,
	communicating explanations with evidences, justifying explanations, thinking critically to
	consider and evaluate alternative explanation, etc
vi.	Develop positive scientific attitude and appreciate contribution of Chemistry towards the
	improvement of quality of human life;
vii.	Appreciate how concepts of Chemistry evolve with time giving importance to its historical
	prospective.
viii.	Develop problem solving skills and nurture curiosity, aesthetic sense and creativity;
ix.	Inculcate values of honesty, integrity, cooperation, concern for life and preservation of the
	environment;
X.	Makes the learner realize the interface of Chemistry with other disciplines of science such as
	Physics, Biology, Geology, Geography, Pharmaceutical Science etc;
xi.	Be equipped to face challenges related to health, nutrition, environment, population, whether,
	industries, agriculture etc;
xii.	Develop respect for human dignity and rights, equity and equality.
xiii.	Develop an appreciation for chemistry as a career option in future.

3. Pedagogy of Science education as recommended by National Education Policy 2020:

- i. Chapter 4 of NEP 2020 'Curriculum and Pedagogy in Schools: Learning Should be Holistic, Integrated, Enjoyable, and Engaging' has laid a wide emphasis on Experiential learning in all stages of science education inPara4.6.
- ii. Chapter 7 of NEP 2020 in Para 7.5 has mentioned the importance of well-equipped science laboratories for strong science education.

To align with the recommendations of NEP and for the convenience and clarity of all stakeholders, CBSE has prepared SOPs for laying down the requirements for Chemistry Laboratory in schools. The present SOP also illustrate adequately the safety rules for students and instructions for teachers in this regard. The SOP also attempt to sensitize schools about proper management of waste generated during the practical exercise carried out by the students. It is hoped that the SOPs will be helpful for schools and students in adopting basic rules for safe behaviour and hygiene, to avoid accidents in the laboratory.

4. Model layout of Chemistry Lab: **Model of Chemistry Lab** 30 feet Door 2 Door 1 Movement Space ¥. ¥. ¥. ķ Movement Space ķ Movement Space ¥= 20 feet ķ Notice ¥1 ¥. ķ ¥. ¥7 Æ ķ ¥1 ¥. ¥. Y ¥. ¥. Movement Space Window Window Exhaust fan Exhaust fan

Dis

Notice

5. Infrastructure needed for Chemistry Laboratory:

Recommendations for Infrastructure

S.No.	Category/ Materials needed	Requirements		
1	Physical Infrastructure	Minimum Lab. Room size 600 Sq.ft.		
2	Storage	• A separate room or cupboards within lab for consumables and non- consumables items in the lock and key mechanism, thus ensuring a safety, dust and vermin-free environment.		
3	Criteria for Storage Area	• Store chemicals inside a closable cabinet or on a sturdy shelf with a front-edge lip to prevent accidents and chemical spills. All storage areas have doors with locks. Keep chemical storage areas off-limits to all students. Venti latest or age areas adequately.		
4	Teaching facility	• Preferably an intelligent board with an internet Facility or white / green board.		
5	Demonstration Table	 The demonstration table should also have a sink along with a water tap. In the laboratory, seats are made available to the students, so students sit at the allotted place and note the instructions from the teacher. 40 seating facilities (lab stools) 		
6	Display / Notice Board	 Do's & Don'ts/rules for the laboratory use/safety procedures List of practical activities Timetable-(laboratory timetable) Emergency Contact numbers 		
7	Gas/heating	Preferably gas pipeline.(2 heating burners)		
8	Sink with Water supply	• 8 sinks with water supply		
9	Waste management	 Purchase chemicals in the smallest quantity needed. Use safer chemical substitutes/alternatives such as chemicals determined to be less harmful or toxic. Use micro scale experiments, i.e. micro kits, where Chemical experiments use smaller quantities of chemicals. Recycle chemicals by performing cyclic experiments where one product of are action becomes the starting material of the following experiment. Use pre-weighed or pre measured chemical packets such as chem-capsules that reduce bulk chemical disposal problems (no excess chemicals remain). Do not treat hazardous waste on-site. Contact professional licensed hazardous waste hauliers/transporters that will ensure appropriate disposal. Solid Chemical waste should be disposed of separately in Solids waste Bin which should be adequately covered. 		

10	Fire extinguisher	• To be installed at a prominent place within the laboratory or in the corridor outside the laboratory.
11	Exhaust fans	• 2 in number
12	Medical First Aid Kit	• 2 in number
13	Proper Use of Chemical Storage Containers	 Never use food containers for chemical storage. Make sure all containers are properly closed. After each use, carefully wipe the outside of the container with a paper towel and secure it in the storage area. Properly dispose of the paper to wel after use.
14	Chemical Segregation	 Store acids in a dedicated acid cabinet. Nitric acid should be stored alone unless the cabinet provides a separate compartment for nitric acid storage. Store highly toxic chemicals in a dedicated, lockable poison cabinet with an obvious sign. Store volatile and odoriferous chemicals in a ventilated cabinet. Store flammables in an approved flammable liquid storage cabinet Store water-sensitive chemicals in a water-tight cabinet in a cool and dry location segregated from all other chemicals in the laboratory.
15	Fume cup board	 One fume cupboard in the laboratory, which is placed away from the work stations for a safety demonstration. A fume cupboard in which harmful and volatile chemical scan be used or stored. The fume cupboard ensures a safe atmosphere in the laboratory.
16	Fume hoods	• 20 numbers at least six ft. wide.

6. Minimum requirement of equipments / items for a Chemistry laboratory

a) List of Non-Consumable Items (for a batch of 40 students):

S. No.	Metal and Wooden	If fixed	S. No.	Metal and Wooden	If fixed
	Apparatus/Non- Consumables	years		Apparatus/ Non- Consumables	years
1	Balance(Chemical)	5years	24.	Tripod Stand(Iron)	5 years
2	Blow Pipe (Iron)	2 years	25.	Trough(Tin)	2 years
3	Burette Stand(Wooden)	2 years	26.	Wire Gauze(Iron)	1 year
4	Test Tube Brush	1 years	27.	Weight boxes(Wooden)	5 years
5	Cork Borer (Iron)	2 years	28.	Triangular Clay Pipes (Iron wire covered with clay)	4 years
6	Cork Presser(Iron)	5 years	29.	Beehie Sheft	1years
7	Crucible Tongs (Iron)	2 years	30.	Beaker	1 year
8	Charcoal Slab Borer(Iron)	2 years	31.	Burettle	3 years
9	Crucible(Silica)	Breakable	32.	China Dish	1 year
10	Deflagrating spoon (Iron)	5 years	33.	Conical Flasks	1 year
11	Distilation Apparatus (Iron)	2 years	34.	Dessicator	5 years
12	Drying Cones (Iron)	5 years	35.	Gas Jar Dises	1 year
13	Funnel stand or filter Stand (Wooden)	2 years	36.	Flasks (R.B. &F.B.)	1 year
14	Pestle and Mortar	2 years	37.	Funnel	1 year
15	Pinch Cock(Iron)	2 years	38.	Gas Jar or Cylinder	2 years
16	Retort Stand with Ring and Clamp	10 years	39.	Glazed Tile	2 years
17	Round File	5 years	40.	Measuring flasks	1 year
18	Sand Bath	5 years	41.	Pipette	1 year
19	Spirit Lamp (Barss)	4 years 42. Retort		1 year	
20	Stoves	5 years	43.	Thistle Funnel	1 year
21	Test Tube Stand(Wooden)	2 years	44.	Woulfe's Apparatus	2 years
22	Test Tube Holder (Iron)	5 years	45.	Kipp's Apparatus	3 years
23	Triangular Stand (Iron)	2 years	46.	Watch Glass	1 year

b) List of Consumable Items (for a batch of 40 students at any given time):

S.no	Consumable	Requirement	S.no	Consumable	Requirement
1.	Ammonium carbonate	2kg	28.	Potassium chromate	1kg
2.	Ammonium chloride	2kg	29.	Lead acetate	1kg
3.	Ammonium sulfate	2kg	30.	Sodium sulfate	1kg
4.	Ammonium bromide	1kg	31.	Potassium iodide	1kg
5.	Aluminum sulfate	1kg	32.	Lead nitrate	2kg
6.	Iron sticks	2kg	33.	Cedric ammonium nitrate	200gm
7.	Potassium nitrite	500gm	34.	2,4 DNP	200gm
8.	Ammonium oxalate	1kg	35.	Universal indicator	1Lt
9.	Sodium thiosulphate	1kg	36.	Ammonia solution (NH4OH)	3Lt
10.	Zinc sulfate	2kg	37.	Phenol	2Lt
11.	Cobalt nitrate	2kg	38.	Aniline	1Lt
12.	Sodium hydroxide	1kg	39.	Bromine water	1Lt
13.	Copper sulfate	2kg	40.	Acetaldehyde	2Lt
14.	Potassium nitrate	1kg	41.	Acetic acid	2Lt
15.	Oxalic acid	1kg	42.	Fehling solution(A-B)	2Lteach
16.	Magnesium sulfate	1kg	43.	Acetone	2Lt
17.	Magnesium chloride	1kg	44.	Carbon disulfide	1Lt
18.	Ammonium phosphate	2kg	45.	Phenolphthalein	250ml
19.	Sodium chloride	1kg	46.	Nessler's reagent	250ml
20.	Potassium ferrocyanide (K4Fe(CN)6)	1kg	47.	Ammoniumm olybdate	500gm
21.	Ferrous sulfate	1kg	48.	Nickel carbonate	1kg
22.	Sodium bromide	1kg	49.	Nickel sulfate	1kg
23.	Ammonium ferrous sulfate	2kg	50.	Manganese chloride	1kg
24.	Potassium dichromate	1kg	51.	Calcium chloride	2kg
25.	Barium chloride	1kg	52.	Sodium bisulphate.	500gm
26.	Strontium nitrate	2kg	53.	Cobalt acetate	1kg
27.	Sodium sulfide (Na2S)	1kg	54.	Chloroform	1Lt

List of Consumable Items (for a batch of 40 students at any given time):

S. no	Consumable	Requirement	S. no	Consumable	Requirement
55.	Hydro chloric acid (HCL)	5Lt	70.	Picric Acid	250gm
56.	Sulphuric acid (H2SO4)	5Lt	71.	Borax	500gm
57.	Nitric acid (HNO3)	5Lt	72.	Cobalt Glass	1pcs
58.	Ethanol	3Lt	73.	Aluminum Metal	250gm
59.	Test tube (50/125mm)	5box	74.	Spatula	30pcs
60.	Test tube holder (thick brass)	30pcs	75.	Bunsen burner	30pcs
61.	Dropper glass (150mm)	40pcs	76.	Droppers	50pcs
62.	Funnel (2")	50pcs	77.	Burettes(50ml)	40pcs
63.	Pipette (10ml)bulb tube	40pcs	78.	Wire gauge	40pcs
64.	Conical flask (250ml)	20pcs	79.	Watch Glass	40pcs
65.	Volume tric flask (100ml)	40pcs	80.	Spatula	30pcs
66.	Filter paper(12.5cm)	10pkt	81.	Tripod Stand	30pcs
67.	Glass rod(thick)	10pcs	82.	Burette stand	30pcs
68.	Plain white labels (2/1)	3pkt	83.	Laboratory thermometer	30pcs
69.	Sodium sulfite (Na2SO3)	1kg		(-10°C to 110 °C)	

7. Safety guidelines

In order to ensure the safety of students in Science Laboratories, the following provisions are mandatory:

List of general SOP applicable at all times

- Two wide doors for unobstructed exits from the laboratory.
- An adequate number of fire extinguishers near laboratory.
- Periodically checking vulnerable points in the laboratory about the possibility of mishaps.
- Periodical checking of electrical fittings/insulations for replacement and repairs
- Timely and repeated instructions to students for carefully handling chemicals and equipment in the laboratory.
- Safe and secure storage of all chemicals.
- Proper labeling and up keep of chemicals.
- Proper safety and protection provisions include a fume hood, goggles and gloves while doing practical work.
- Advance precautionary arrangements to meet any emergencies.
- Conduct any additional experimental work only under supervision and with due advance permission.
- Availability of First Aid and basic medical facilities in the school.

General work procedure for students

- When entering a laboratory, avoid touching equipment, chemicals, electrical and electronic devices, or other materials until you are instructed to do so.
- Follow all written and verbal instructions carefully given by the teacher/instructor.
- Do not start any practical work unless you are clear about its directions. Ask your teacher before proceeding with the activity.
- Be cautious at all times in the laboratory. Call the teacher immediately if you notice any risky conditions.
- Never work alone in the laboratory. The presence of a teacher or supervisor is necessary.
- In case of spillage, break age or injury, report to the teacher instantly: stay calm.
- Do not taste or smell any chemical present in the laboratory.
- When removing an electrical plug from its socket, switch off and grasp the plug, not the electrical cord. Hands must be dry when touching an electrical switch, plug or outlet/socket.
- Never return unused chemicals to their original container.
- Do not take any chemicals away from the laboratory premises.
- Do not immerse hot glassware in cold water, as the glassware may break. Put the heated glass ware in a different place to be cooled.
- Never look in to a container that is being heated. Always observe containers from sideways.
- If the Bunsen burner goes out accidentally, immediately turn off the control device/ gas supply.
- Never leave a lit burner unattended.
- Wash your hands with liquid soap and water on leaving the laboratory.

Essential Standard Operating Procedure (SOP) Required for Affiliation with CBSE **Biology Laboratory**



CENTRAL BOARD OF SECONDARY EDUCATION

1. Introduction:

In the study of Biology, practicals are given special consideration as they are necessary to stimulate creativity, curiosity and critical thinking among students. Moreover, practicals help increase students' engagement, thus boosting their interest in the subject. School labs are an excellent placefor students which help them enhance their learning by understanding the theoretical concepts of science taught in classrooms. Well-designed laboratories make science experiments fun and help students achieve good academic results. They help to close the gap in the achievement of learning outcomes so that classroom transactions will shift towards competency-based learning and education. Hence, a well-equipped Science Laboratory is required in every school to:

- Make learning Holistic, Integrated, Enjoyable, and Engaging
- Develop conceptual understanding giving a strong emphasis on Experiential learning in all stages of science education to move toward Competency-focussed education.
- Provide opportunities to students for hands-on learning to observe, experiment and innovate
- Fulfill curricular expectations in a holistic manner
- Create and facilitate a culture of research from the school level itself
- Promote collaborative learning

2. Curricular expectations

At the Senior Secondary stage, learners who have opted for biology as one of the disciplines for study are expected to:

i.	Identify and develop an understanding of concepts, principles, theories, and laws			
	governing the physical world around a biological entity.			
ii.	Develop the ability to acquire and use the methods and processes of science, such as			
	observing, questioning, planning investigations, hypothesizing, and collecting,			
	analysing and interpreting data, communicating explanations with evidence, justifying			
	explanations, and thinking critically to consider and evaluate alternative			
	explanations in the biological perspectives.			
iii.	Build upon the perceptive of essential tools and techniques used in concepts to analyse			
	various issues in biology.			
iv.	Conduct experiments also involving quantitative measurements in biology.			
v.	Appreciate how biology concepts evolve with time, giving importance to its historical			
	perspective.			
vi.	Develop a scientific temper concerning biological phenomena (objectivity, critical			
	thinking, creative skills, freedom from fear and prejudice) and Nurture natural curiosity,			
	aesthetic sense, and creativity in biological processes and phenomena.			
vii.	Imbibe the values of honesty, integrity, cooperation, concern for life and			
V11.				
	preservation of the environment.			
viii.	Develop respect for human dignity and rights, equity and equality.			

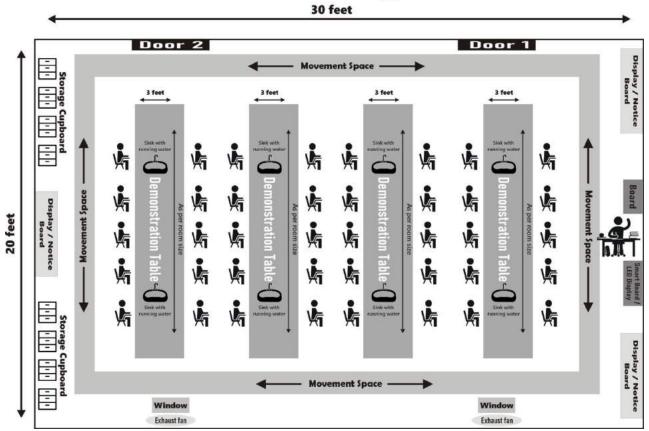
- ix. Connect biological concepts to real-life problems and develop innovative problemsolving abilities to solve problems related to life situations through an understanding of biological concepts.
- x. Widen skills to illustrate linkages of elementary aspects of biology with complex phenomena.
- xi. Integrate and interrelate biological concepts with other areas of knowledge by underlying common principles.

3. Pedagogy of Science education as recommended by National Education Policy 2020:

- Chapter 4 of NEP 2020 'Curriculum and Pedagogy in Schools: Learning Should be Holistic, Integrated, Enjoyable, and Engaging' has laid a wide emphasis on Experiential learning in all stages of science education in Para 4.6.
- Chapter 7 of NEP 2020 in Para 7.5 has mentioned the importance of well-equipped science laboratories for strong science education.
- According to Para 12.1 Effective learning requires a comprehensive approach that involves appropriate curriculum, engaging pedagogy, continuous formative assessment, and adequate student support. The curriculum must be interesting and relevant, and updated regularly to align with the latest knowledge requirements and to meet specified learning outcomes which can be made possible by well-equipped science laboratories.

To align with the recommendations of NEP and for the convenience and clarity of all stakeholders, CBSE has prepared SOPs for laying down the requirements for Biology Laboratory in schools. The present SOP also illustrates adequately the safety rules for students and instructions for teachers in this regard. The SOP also attempt to sensitize schools about proper management of waste generated during the practical exercise carried out by the students. It is hoped that the SOPs will be helpful for schools and students in adopting basic rules for safe behaviour and hygiene, to avoid accidents in the laboratory.

4. Model Layout of Biology Laboratory



Model of Biology Lab

5. Infrastructure needed for Biology Laboratory:

Recommendations for Infrastructure

S. No.	Category / Materials needed	Requirements
1	Physical Infrastructure	Minimum Lab. Room size 600 Sq.ft.
2	Storage	• A separate room or cupboards within lab for consumables and non- consumables items in the lock and key mechanism, thus ensuring a safety, dust and vermin-free environment.
3	Teaching facility	• Preferably an intelligent board with an internet Facility or white / green board.
4	Demonstration Table	 The demonstration table should also have a sink along with a water tap. In the laboratory, seats are made available to the students, so students sit at the allotted place and note the instructions from the teacher. 40 seating facilities (lab stools)
5	Display / Notice Board	 Do's & Don'ts/ rules for the laboratory use/ safety procedures List of practical activities Timetable- (laboratory timetable) Emergency Contact numbers
6	Gas/ heating	• Preferably gas pipeline. (2 heating burners)
7	Sink with Water supply	• 8 sinks with water supply
8	Waste management	 02 bins to be installed forbiodegradable and non - biodegradable waste. Flammable chemicals bottles must be packed separately. Empty chemical bottles can be packed in cartons/sacks. Disposal must be sent to the Material Management Division of the school.
9	Fire extinguisher	• To be installed at a prominent place within the laboratory or in the corridor outside the laboratory.
10	Exhaust fans	• 2 in number
11	Medical First Aid Kit	• 2 in number

6. Minimum requirement of equipment / items for a Biology laboratory

SI. Non-Consumable **Requirement** Sl. **Non-Consumable** Requirement no no Beaker 100ml / 250ml Twenty 25 Watch glass Forty 1 /500ml 2 Chart stand 26 Water bath one one 3 Conical flask 27 Wash bottle Twenty Twenty 4 Digital balance Twenty 28 White cavity tiles Forty 5 Dropping bottle Twenty 29 Pipette stand one All Pins 6 Forceps Forty 30 Four packets 7 Funnel 31 Burette (50ml) Forty Forty 8 Glass showcase 32 Burette 50 ml Forty one 9 Heater 33 Perforated beaker 250 ml one twenty 34 Capillary tube Twenty 10 Hot plate one 11 Human skeleton 35 Test tube holders Forty one (Artificial) 12 Leaf clamp apparatus 36 Tripod Stand Forty one 13 Measuring cylinder 37 Thermometer Twenty Forty 50ml/100ml/250ml 14 Micro viewers Eight Trough Forty 38 Wire gauge Forty 15 Microscope compound Eight 39 Microscope dissecting Burette Stand 16 Eight 40 Forty 17 Morter and pestle Blade for section Eight 41 Eight cutting Chart display stand 18 Petri dish Forty 42 Forty 19 Pipette (graduated 43 Enamel Tray Forty Forty 10ml) Reagent bottle Laboratory Coat 20 Eight 44 Forty 21 Skeleton (joints) 45 Scissors 4" one set Forty 22 Scissors 6" Forty Slide box 46 two 23 Test tube holders 47 Forty Scalpel Forty Staining Rack 24 Test tube stand 48 Forty Forty

a) List of Non-Consumable Items (for a batch of 40 students):

Sl. no	Non-Consumable	ns (for a batch of 40 students): Requirement
		Controlled pollination, and Pedigree charts
		Roundworm, Earthworm, and Tapeworm
		• Pigeon, Rat, Scoliosis, Starfish, Frog, and lizard camel, and
10		Cockroach
49	Charts	• Mendels inheritance, and the life cycle of the mosquito
		Racemose Inflorescence, Cymose Inflorescence,
		Modifications of Roots and stem
		Posters / portraits of Scientists
		• Claws and beaks, forelimbs modifications, Brain, Ear, and Eye
50	Models	Human Torso model, and Human Skeleton Model
30	Models	Root nodules of leguminous plants
		• Cuscuta onhost, lichens, homologous and analogous organs.
		Asexual reproduction, Plant tissues, Animal tissues
51	Slide permanent	• Stages of mitosis, Meiosis, T.S. of the testis, T.S. of ovaries
51		• Pollen tube germination, T.S. Blastula
		• Disease-causing agents, Bread mould, Amoeba, Hydra
		• Only plant specimens which are in the syllabus are:
		• Aquatic plants, xerophytic plants, monocot plants,
52	Specimens	• Dicot plants, moss, liverworts, fern
		• Stem root and leaf modifications,
		Plant diseases., mushroom
		• Ascaris, Entamoeba, Plasmodium, any fungus causing ringworm
		• Bacteria, Oscillatoria, Spirogyra, Rhizopus, mushroom
		• Yeast, liverwort, moss, fern, pine, one
53	Pictures / posters	monocotyledonous plant
	/ Charts	• One dicotyledonous plant and one lichen, Amoeba,
		• Hydra, liver fluke, Ascaris, leech, earthworm, prawn
		• Silkworm, honey Bbee, snail, starfish, shark
		• Rohu, frog, lizard, pigeon and rabbit.

List of Non-Consumable Items (for a batch of 40 students):

S.no	Consumable products	Requirement	S.no	Consumable products	Requirement
1	Acetic acid	250ml	39	Hydrochloric acid	100 ml
2	Acetone	250 ml	40	Detergent	20 gms
3	Alcohol	500 ml	41	Iodine	100 ml
4	AluminumSulphate	20 g	42	Methylene blue	10 ml
5	Benedictssolution	100 ml	43	Micro cover slip	Eight
6	Muslin cloth	20 metres (50 cm pertudent)	44	Micro glass slides	Eight
7	Brushes	Forty	45	Million's reagent	100 ml
8	Matchbox	One box	46	Needle	Forty
9	Ammonium solution	250 ml	47	Nitric acid	50 ml
10	Acetocarmine powder	5 ml	48	Petroleum ether	100 ml
11	Cavity block	Forty	49	Potassium nitrate	20 g
12	Cavity slide	10	50	Safranin solution	50 ml
13	Cellotape / paper tape	one	51	Bile salts	Five gms
14	Chromatography paper	Two sheets	52	Soap	one
15	Cobalt chloride	50 g	53	Starch	50 g
16	Cork	10	54	Starch iodide paper	one packet
17	Cotton Roll	one roll	55	Sucrose	100 g
18	Dettol	100 ml	56	Test tube - Boiling	Twenty
19	Dropper	20	67	Test tube - Ordinary	Eight
20	Dusters	5	68	Test tube Graduated	Forty
21	Filter paper	Five boxes of 24 pieces each	69	Toothpicks	Five jars
22	Formaldehyde	500 ml	70	Aluminum foil	Four foils
23	Glycerine	500 ml	71	Barium Chloride	Five gms
24	Grease	100 g	72	Dicot stem	Ten
25	Boric acid	Five gms	73	Urea	Ten gms
26	Monocot stem	Ten	74	Milk	10 ml
27	Ethanol	50 ml	75	Seeds/Pulses	50 gm
28	Fehling solution A	20 ml	76	Rice	50 gm
29	Fehling solution B	20 ml	77	Spinach Leaves	50 gm
30	Glucose	20 gms	78	Potato	50 gm
31	Lens cleaning	one	70	Sugar	50 gm
	solution				50 gm
32	Lens cleaningpaper	one	80	Egg	one
33	Magnesium Sulphate	Ten gms	81	Onion root tips	50 gms
34	Onion root tips	Five roottips	82	Peas	500 gms
35	Plain stickers	Eight	83	Pineapple	50 ml
36	Robert solution	10 ml	84	Banana	one
37	Sodium Chloride	Ten gms	85	Apple	one
38	Sodium Hypobromide	10 ml	86	pH paper	one packet each of a narrow range anda

7. Safety guidelines

In order to ensure the safety of students in Science Laboratories, the following provisions are mandatory:

> List of general SOP applicable at all times

- Two wide doors for unobstructed exits from the laboratory.
- An adequate number of fire extinguishers near laboratory.
- Periodically checking vulnerable points in the laboratory about the possibility of mishaps.
- It should be ensured that gas fittings in the biology laboratory fulfill the desired norms and standards.
- Periodical checking of electrical fittings/ insulations for replacement and repairs
- Timely and repeated instructions to students for carefully handling chemicals and equipment in the laboratory.
- Display of do's and don'ts in the laboratory at prominent places.
- Safe and secure storage of all chemicals and equipments.
- Proper labelling and upkeep of chemicals and equipments.
- Proper safety and protection provisions include a fume hood, goggles and gloves while doing practical work.
- Careful supervision of students while doing practical work.
- Advance precautionary arrangements to meet any emergencies.
- Conduct any additional experimental work only under supervision and with due advance permission.
- Availability of First Aid and basic medical facilities in the school.
- Proper location of the laboratories.

> General work procedure for students

- When entering a laboratory, avoid touching equipment, chemicals, electrical and electronic devices, or other materials until you are instructed to do so.
- Follow all written and verbal instructions carefully given by the teacher/ instructor.
- Do not start any practical work unless you are clear about its directions. Ask your teacher before proceeding with the activity.
- Be cautious at all times in the laboratory. Call the teacher immediately if you notice any risky conditions.
- Never work alone in the laboratory. The presence of a teacher or supervisor is necessary.
- In case of spillage, breakage or injury, report to the teacher instantly: stay calm.
- When removing an electrical plug from its socket, switch off and grasp the plug, not the electrical cord. Hands must be dry when touching an electrical switch, plug or outlet/ socket.
- Never return unused equipment to their original container.
- Do not immerse hot glassware in cold water, as the glassware may break. Put the heated glassware in a different place to be cooled.
- Never look into a container that is being heated. Always observe containers from sideways.
- If the Bunsen burner goes out accidentally, immediately turn off the control device/ gas supply.
- Wash your hands with liquid soap and water on leaving the laboratory.

Essential Standard Operating Procedure (SOP) Required for Affiliation with CBSE Mathematics Laboratory



CENTRAL BOARD OF SECONDARY EDUCATION

1. Introduction:

Mathematics has to be learned by doing and not by rote memorization. This requires a suitable place for performing the activities. A well-equipped mathematics laboratory motivates the students and creates an environment to learn mathematics by doing. The need for a mathematics laboratory is mentioned in the *National Curriculum Framework for Elementary and Secondary Education (1988) and has also been endorsed in the National Curriculum Framework for School Education (2000).*

A mathematics laboratory is an activity-centered approach to learning and a child is placed in a problem-solving situation through self-exploration and discovery. Some of the ways in which a mathematics laboratory can contribute to the learning of the subject are as follows:

- It provides an opportunity to understand and internalize basic mathematical concepts through concrete objects and situations.
- It enables the students to verify or discover several geometrical properties and facts using models or paper cutting and folding techniques.
- It enables the students to draw graphs and do analyses based on their calculations
- The laboratory provides an opportunity to exhibit the relatedness of mathematical concepts with everyday life.
- The laboratory promotes collaborative learning among students which further assimilates the concepts more effectively.
- It enables the teacher to demonstrate, explain and reinforce abstract mathematical concepts/ideas by using concrete objects, models, charts, graphs, pictures, posters, etc.
- It enables the students to verify various identities and formulae used in Algebra and
- Mensuration through activities, 3-d models of solid figures, and illustrative audio -visual aids.

2. Curricular Expectations:

The study of Mathematics is expected to fulfil the following curricular expectations:

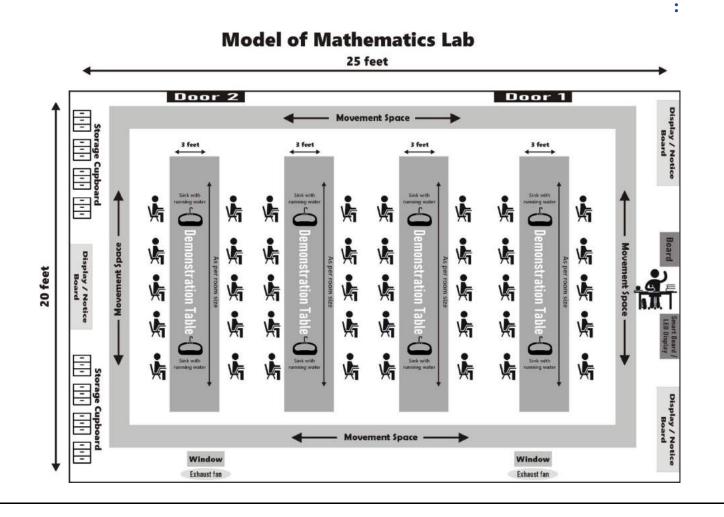
i.	To provide readily accessible rich manipulative materials to focus on "learning
	by doing".
ii.	To develop an attitude of inquiry.
iii.	To remove the phobia of mathematics education and develop a positive attitude
	towards the subject.
iv.	To develop much-needed confidence in students.
v.	To generate interest in the subject.
vi.	To make the students divergent thinkers.
vii.	To provide individualized remedial instructions, and reinforcement of concepts
	through demonstration.
viii.	To emphasize conceptual understanding rather than rote memorization (NEP
	2020).
ix.	To make learning Holistic, Integrated, Enjoyable, and Engaging (NEP 2020).

3. Pedagogy of Mathematics as recommended by National Education Policy 1986 and 2020

- 1. The National Policy on Education (NPE, 1986) stated that "Mathematics should be visualized as the vehicle to train a child to think, reason, analyze and to articulate logically".
- 2. National Education Policy (NEP, 2020) recognized importance of mathematics and mathematical thinking in upcoming research-oriented fields such as artificial intelligence, machine learning and data science.

To align with the recommendations of NEP and for the convenience and clarity of all stakeholders, CBSE has prepared SOPs for laying down the requirements for Mathematics Laboratory in schools. The present SOP also illustrate adequately the safety rules for students and instructions for teachers in this regard. The SOP also attempt to sensitize schools about proper management of waste generated during the practical exercise carried out by the students. It is hoped that the SOPs will be helpful for schools and students in adopting basic rules for safe behaviour and hygiene, to avoid accidents in the laboratory.

4. Model Layout of Mathematics Lab



5. Infrastructure needed for Mathematics Laboratory:

S.NO	Category	Requirement
1	Physical Infrastructure	• Minimum Lab. Room Size 500 Sq.ft.
2	Storage	 Display board blackboard (half plane & halfgraph) Racks Almirah for storage
3	Teaching facility	 Preferably an intelligent board with an internet Facility or white / green board.
4	Demonstration Table	 There should be proper demonstration table. In the laboratory, seats are made available to the students, so students sit at the allotted place and note the instructionsfrom the teacher. 40 seating facilities (lab stools)
5	Stencils	• For drawing mathematicalshapes.
6	Measuring tape 15 meters	2
7	Magnetic graph coordinate board with marker	1
8	Fraction concept instruments	1
9	Circle concept kit	1
10	Hardwood geometrical solids Hardwood geometrical solids	1
11	Volume relationship sets	1
12	Geometrical shapes 5x10 cm colored	12
13	Clinometer	2
14	Platonic solids and square prism and pyramids	1
15	Mensuration kits	1
16	Probability kit	1
17	Measuring jugs and beakers	1
18	Triangle kit	1
19	Standard time indicator	1
20	Scissors, one-meter wooden scale	2
21	Geometrical instruments comprising the compass, divider, scale set square & protractor.	1
22	Student Abacus (Wooden)	1
23	Standard Time Indicator	1
24	Physical Balance	1
25	Geo Board-Circle (Wooden)	1

Recommendations for infrastructure and equipments:

24	Mathematical charts	• Measurement scales, conic sections, Venn diagram, number system, time management, trigonometry
25	Different types of papers	 Isometric sheet squared dotted sheet graph paper etc.
26	Pair of dice	• Probability kit (Dice, playing cards, coins of different colours)
27	Recreational games and puzzles	Tangrams, sudokuTambolaInteger board
28	Unit cubes	1
29	Kit for primary classes 3 to 5	 Fraction kit, Decimal kit Fake money kit, Rangometry, Training clock, Sau rang ki khoj Tessellation kit, Dienes blocks (Rubber) Maan cards four digit / six digit Decimal maan cards
30	Classes 6-8:	 Probability kit Fraction kit Triangle kit Integer board
31	Classes 9-10	 Probability kit Mensuration kit Measuring jug set. (7)
32	Photo display of Indian Mathematicians	Famous Mathematician portraits/ posters
33	Models on Mathematics	Pythagorus theorem, π diagram (a+b)(a-b) = a ² -b ² (a-b) ² =a ² +b ² -2ab (a+b) ² =a ² +b ² +2ab Abacus and beeds, Multipurpose mathematical kit etc.
34	Physical Balance & Electrical Balance	• 1 each
35	L.E.D.	Preferably roof mounted
36	Geometry box	05 for demo by teachers
37	Thermometer	• 1
38	Sextant	• 8

6. Safety Guidelines:

b) List of general SOP applicable at all times

- Two wide doors for unobstructed exits from the laboratory.
- An adequate number of fire extinguishers near laboratory.
- Periodically checking vulnerable points in the laboratory about the possibility of mishaps.
- Periodical checking of electrical fittings/ insulations for replacement and repairs
- Display of do's and don'ts in the laboratory at prominent places.
- Safe and secure storage of all equipment.
- Proper labelling and upkeep of equipment.
- Proper safety and protection provisions include a fume hood, goggles and gloves whiledoing practical work.
- Careful supervision of students while doing practical work.
- Advance precautionary arrangements to meet any emergencies.
- Conduct any additional experimental work only under supervision and with due advance permission.
- Availability of First Aid and basic medical facilities in the school.
- Proper location of the laboratories.

c) General work procedure for students

- When entering a laboratory, avoid touching equipment, electrical and electronic devices, or other materials until you are instructed to do so.
- The students should be careful when doing electricity experiments.
- He/she should not touch any wires if his/her hands are wet, even for low voltage equipment.
- Follow all written and verbal instructions carefully given by the teacher/ instructor.
- Do not start any practical work unless you are clear about its directions. Ask your teacherbefore proceeding with the activity.
- Be cautious at all times in the laboratory. Call the teacher immediately if you notice anyrisky conditions.
- Never work alone in the laboratory. The presence of a teacher or supervisor is necessary.
- In case of spillage, breakage or injury, report to the teacher instantly: stay calm.
- When removing an electrical plug from its socket, switch off and grasp the plug, not the electrical cord. Hands must be dry when touching an electrical switch, plug or outlet/ socket.
- Wash your hands with liquid soap and water on leaving the laboratory.

Essential Standard Operating Procedure (SOP) Required for Affiliation with CBSE Computer Science Laboratory



CENTRAL BOARD OF SECONDARY EDUCATION

A computer laboratory is an expected infrastructure in all private and government schools. A computer laboratory is not just a cultivator of knowledge; it also promotes enthusiasm for technology, science, and research. It also allows children to not only learn emerging skills like coding and automation but will also allow them to see and explore careers in this upcoming field.

1. Pedagogy of the computer science education as recommended by the National Education Policy (2020)

- □ Para 4.4 of the National Education Policy 2020- The aim of education will not only be cognitive development, but also building character and creating holistic and well-rounded individuals equipped with the key 21st century skills
- □ **Para 4.41 of the NEP** focuses on teaching learning to be conducted in a more interactive manner where technological tools play an important role. Subjects such as artificial intelligence, Digital Citizenship, data science, computer science, and Information practices are incorporated throughout the CBSE curriculum which involves a lot of hands-on and online exploration.

□ Inclusive Education:

Assistive technologies, audio books, digital books, and other assistive tech-based solution should be provided to students with special needs.

Teachers Training:

Keeping in view the current trends in technology and its usage, it is imperative that the teachers are regularly trained. In service sessions, workshops, refresher trainings are done from time to time for all staff members.

Subject training on how to implement tech tools as an aid should also be organized.

S. No	Category	Requirement
01	Physical Infrastructure	 Minimum Lab. Room size is 600 Sq.ft. Minimum 40 computer nods. Minimum 01 computer for 20 students (above 800 students) Air Conditioner Facility
02	Hardware Configuration for 20Computers	 Minimum i3 or above processor, 8GB Ram, 500GB Hard Drive, 15.6" Screen UPS backup

2. Computer Lab Essential Infrastructure:

S. No	Category	Requirement
03	Equipment	 Printer with Scanner (ADF) Firewall security Smart board with Projector Speakers Web-Cam LAN
04	Software Installation as per the requirement of the syllabus	 Operating system Office Paint Pivot Stick animator Python 2.7 or above Publisher
05		 Visual Basic 2015 or above Adobe Flash Net Beans My SQL Photo Scape Online meeting software(s) Antivirus Open office software suite and googledocs/sheets Programming: Scratch tool. Flow chart: Google drawing Virtual reality: Google art and culture Augmented reality: NCERT ePathshaala AR Use of inbuilt accessibility tools for CWSN Drag and drop: Weebly, MIT App inventor Blog writing: Word press
06 07	Internet Server	 Lease line minimum 20mbps 1:1 Minimum Core i5 CPU, 16 GB RAM, 2TB x 4storage Server 2016/19
08	Teaching Facility	 Interactive White Board with projector LMS (Learning Management System) Speakers

3. Rules for Computer laboratory:

- Participating in behavior or activities that disturb other users or disrupt the operations of the lab is not permitted. Violations of the Computer laboratory ruleswill result in loss of computer privileges or other disciplinary action.
- Use the CD-ROM / Internet and other multimedia equipment for academic work only.
- Remember to "Log Off" at the end of each session.
- Antivirus scanning to be done on weekly basis

a) Do's:

- There should be a Software license compliance policy.
- Regular updates on machines to be checked and done by the Hardware Engineers.
- All the computers are connected to Centralized Data Center/Server.
- Annual stock verification is done by the laboratory attended.
- All the students are given laboratory facilities per the practical subjects allotted. The computers are available in a ratio of 1:2 (Students).
- The use of the computer lab regularly for their practical and assignments as part of their curriculum. Class and course-wise timetables and batches are prepared by the subject In-charge and the same is made available to all concerned staff such as course coordinators, and lab assistants.

b) Don'ts :

- Don't overburden the machines by storing the files or downloading them on local hard copies and the desktop.
- Don't surf the internet or e-mail without the supervision of a teacher/Lab attendant.
- Don't disturb others working in the Lab
- Don't install any software or modify or delete any system files on any lab computers.

Essential Standard Operating Procedure (SOP) Required for Affiliation with CBSE Library



CENTRAL BOARD OF SECONDARY EDUCATION

ESSENTIAL COMPONENTS OF SCHOOL LIBRARY

1. LIBRARY SPACE

** The size of Library Room should be minimum 1200 Sq.ft.

A library should provide accommodation for at least 50 students of a class at a time, plus 10% extra space for other group activities, projects and reference service beside room for librarian, circulation counter, reference desk, books / periodicals display, committee/ conference room, property counter, catalogue enclosure.

2. LIBRARY FURNITURE:

- (i) Chairs, Tables (size should be age appropriate)
- (ii) Book Stacks
- (iii) Periodicals display stand
- (iv) Newspapers display stand
- (v) Circulation Counter

3. LIBRARY COLLECTION

Emphasis is to be given to develop library collection of classics, autobiographies, biographies, travelogues, essays, fiction, poetry, drama, recreational and motivational materials. Dictionaries, encyclopaedias, yearbooks, children's magazines, illustrations, maps and charts and other reference materials should be made available in the library. The minimum collection of documents should be as follows:

- (i) Minimum books : 1500
- (ii) Books: 5 books per child (Above 300 students)
- (iii) Magazines: 10 Magazines
- (iv) Newspapers 6 News Papers (2 newspaper each in English, Hindi and one of the regional language of the region)
- (v) Audio-Visuals
- (vi) Micro films
- (vii) Games and Models
- (viii) Maps, Atlas, Globes and Charts
- (ix) Machine Readable Formats
- (x) Pictures / portraits Famous personalities

4. INFORMATION COMMUNICATION TECHNOLOGY INFRASTRUCTURE

- (i) Digital Display
- (ii) LCD Panel or Projector
- (iii) 01 Desktop with Internet Connection and Printing & Xerox facilities

5. **LIBRARY OPERATIONS:**

- Accession Register
- > In house Operations: Automated System
- Circulation: Barcoded

6. LIBRARY EVENTS:

- (i) At least 6 Library events should be organized per annum
- (ii) Literary calendar of events should be prepared well in advance.
- (iii) To develop reading, writing and speaking skills, every student should be encouraged to read one book per week. The student will prepare one page summary which to be displayed on notice board every week. Book review and discussion also to be undertaken by librarian during library period in this regard.

7. LIBRARY AUTOMATION (Optional)

The term 'Library Automation' is being used extensively in library to mean use of computer application to perform the library activities such as acquisition, cataloguing, circulation, stock verification etc. Information Retrieval, automatic indexing & abstracting and networking are included in its preview. For better library services and management the school library should be automated at least with Barcode.

AUTOMATION EQUIPMENTS

The library should have circulation counter equipped with computer, printer and Barcode Scanner. Number of computers for OPAC and other digital materials access should be in the ratio of 5:1 where number of students for calculating number of computer is the maximum number of students attends the Library at the same time.

8. <u>BOOK SELECTION / WEEDING / DISCARDING COMMITTEE:</u> <u>THE COMMITTEE SHOULD COMPRISE OF</u>

- (i) Librarian (Convener)
- (ii) Principal/ Vice Principal (Chairperson)
- (iii) Representatives from subject departments
- (iv) Head of the subject departments

9. LIBRARY POLICY

The school library should have well documented library policy document. The Library Policy document should cover, Library Rule, weeding/discarding policy, collection development (digital and print both) policy, library class and other policy which needs to bring transparency in library operations and providing valuable services to the students and the teachers of school.

10.STAFF AND STAFFING:

(i) Librarian (TGT / PGT Grade)	- One
(ii) Assistant Librarian (PRT Grade)	- One

> **<u>QUALIFICATIONS OF LIBRARY STAFF:</u>**

(a) <u>Librarian (TGT / PGT)</u>

• Masters Degree in Arts/Science/ Commerce + Degree or equivalent course in Library and Information Science from a recognised University

OR

• A Master's degree in Library & Information Science from a recognised University.

(b) Assistant Librarian (PRT)

• Degree or diploma in Library & Information Science from a recognised University

Essential Standard Operating Procedure (SOP) Required for Affiliation with CBSE **Sports Facilities**



CENTRAL BOARD OF SECONDARY EDUCATION

IMPORTANCE OF SPORTS IN SCHOOL EDUCATION

The sports in school education aren't just limited to physical activities as children today choose sports as their career and it has become equally essential as academic values.

- 1. **Enhances Health**: When children engage in sports, it enables them to build their muscle strength, reduce fat, burn cholesterol, increases height, lung capacity, and prevent the body from obesity, or problems like high blood pressure or diabetes. Sports education has greatly emphasized that physical activities are not just about being healthy but fitness should become a lifestyle.
- 2. Enhances Character: Playing sports develops a child's character to become confident and adaptable. It also instills patience, self-discipline, perseverance, to accept the beauty of defeat and improving their skills, teamwork, and lifelong healthy habits of fitness which they will carry till adulthood.
- 3. Enhances Leadership: Becoming captain or aspiring to become one, naturally teaches children how to become good leaders how to talk to other teammates, manage team emotions, taking crucial decisions, etc. These leadership experiences will be critical to working their way up as adults for shaping their career.
- 4. Enhances Academic Performance: It helps to strengthen their belief system and confidence, which results in improved academic performance. Participation in sports has proven to increase cognitive and memory functions of the brain, helping kids perform better in academics. The power of focus, discipline, or perseverance that comes from playing sports also enables the child to thrive well in academics.
- 5. Enhances Social Life: Physical stimulation releases beta-endorphins, and also the levels of serotonin in the central nervous system causing an increase in appetite, and the feeling of well-being that reduces stress and accentuates the feeling of happiness. When a child is happy and healthy it reflects in their social interactions with others. The improvement in energy levels that come from playing sports enable children to be active, jovial and playing in teams makes them develop a sense of belongingness and an opportunity to make new friends. These communication and social skills in turn help them in their future relationships and careers.

National Education Policy (NEP) 2020 gives special attention to sports-integrated learning for students to adopt fitness as a lifelong attitude as envisaged in the Fit India Movement.

Sports Infrastructure

Every school should have adequate or latest sports infrastructure/ facilities both indoor and outdoor as per following:

1) Sports Field with Track (Minimum 200m Track) Synthetic/ cinder/ grassy

2) Outdoor Games (Minimum two)

- 1. Basketball
- 2. Kho-Kho
- 3. Volleyball
- 4. Handball
- 5. Lawn Tennis
- 6. Skating
- 7. Football
- 8. Hockey
- 9. Swimming pool
- 10.Badminton
- 11.Kabbadi

3) Indoor Games (Minimum three)

- 1. Basketball
- 2. Badminton
- 3. Chess
- 4. Judo
- 5. Taekwondo
- 6. Yoga
- 7. Aerobics
- 8. Rope skipping
- 9. Archery
- 10.Rifle shooting
- 11.Swimming pool
- 12.Kabbadi
- 13.Boxing
- 14. Table Tennis
- 15.Gymnastics

Synthetic/ cemented Synthetic/ grassy Synthetic/ wooden / grassy Grassy/ Synthetic Synthetic/ clay court Cemented Synthetic/ artificial turf/ grassy Synthetic/ artificial turf/ grassy 50m (standard)/ 25m as per budget/ space availability Synthetic/ cemented Grassy/ Synthetic

Equipment's

- 1. The school should have certain essential and protective equipment's / safety gear according to the nature of sports/game.
- 2. Athletics Relay Batons, hurdle, Discus, Javelin, shot put, etc.
- 3. Basketball Balls should be arranged in different sizes according to the age group of students and according to the norms and rules of NSF.
- 4. Table tennis Standard size tables and other equipments.
- 5. Football, Volleyball and Handball size, weight and circumference of the ball should be according to the age group of the students according to the norms prescribed by the concerned National Sports Federation (NSF).
- 6. Judo, Taekwondo, Gymnastics, Yoga & Kabaddi mats should be according to the norms of NSF.
- 7. Badminton, Tennis racquets and shuttles should be according to the norms of NSF.

<u>Staff</u>

- 1. Dedicated Technical Sports staff having aptitude to perform both on and off field is obligatory on the part of school.
- 2. **Primary / Middle Classes 01 Physical Education Teacher** having minimum qualification as B.P.Ed. or as per NCTE guidelines.
- 3. Secondary / Senior Secondary Classes 01 Primary Sports Teacher (PET) and 01 Senior Sports Teacher having minimum qualification as Masters in Physical Education (M.P.Ed. or MPE or any other equivalent qualification as prescribed by AICTE or NCTE for Physical Education) or as per NCTE guidelines.